

CONTENTS

Management Discussion & Analysis	2
Directors' Report	4
Annexure to the Directors' Report	6
Report on Corporate Governance	8
Shareholders' Information	15
Auditors' Report	18
Balance Sheet	20
Statement of Profit & Loss	21
Cash Flow Statement	22
Significant Accounting Policies	24
Notes to the Financial Statements	27
Financial Indicators & Statistics	54
Auditors' Certificate on Corporate Governance	56



CORPORATE INFORMATION

BOARD OF DIRECTORS

L. N. Jhunjhunwala
Ravi Jhunjhunwala
Shekhar Agarwal
D. N. Davar
Dr. Kamal Gupta
P. S. Dasgupta

Chairman-Emeritus
Chairman
Managing Director
Director
Director
Director

KEY EXECUTIVES

• Corporate Office

P. S. Puri Chief Financial Officer

• Sarovar Unit Tarun Baldua

President

• Noida Unit

Naveen Maheshwari Senior Vice President

COMPANY SECRETARY

Vikas Prakash

REGISTERED OFFICE

Maral Sarovar, V. & P.O. Khalbujurg, Tehsil Kasrawad, Distt. Khargone - 451 660 (M.P.)

CORPORATE OFFICE

Bhilwara Towers, A-12, Sector-1, Noida - 201 301 (U.P.)

Website: www.maraloverseas.com

WORKS:

• Sarovar Unit

Maral Sarovar, V. & P.O. Khalbujurg, Tehsil Kasrawad, Distt. Khargone - 451 660 (M.P.)

Noida Unit

A-11, Hosiery Complex, Phase - II (Extension), Noida - 201 305 (U.P.)

AUDITORS

Doogar & Associates, New Delhi Ashim & Associates, New Delhi

BANKERS

Axis Bank Ltd. Bank of Baroda Canara Bank

Central Bank of India Export-Import Bank of India

IDBI Bank Ltd. IndusInd Bank Ltd.

State Bank of Bikaner & Jaipur State Bank of Hyderabad State Bank of India State Bank of Patiala

The Jammu & Kashmir Bank Ltd.

Yes Bank Ltd.

MANAGEMENT DISCUSSION AND ANALYSIS

Global Economy has been surfing in tough tides since 2008, the year 2011-12 being no different owing to the upheaval in the Euro-Zone, sustained weakness of the US real estate market, elevated commodity prices, overheating in certain emerging markets, geopolitical tensions and questions raised by rating agencies on the US economy. Indian economic environment also reacted in a similar manner but was among the frontrunners with a growth of 6.9% in the year 2011-12 after having grown at the rate of 8.4 per cent in each of the two preceding years. The agriculture and service sectors continued to perform well, the weakening industrial growth entirely contributed to the India's slowdown. The manufacturing sector grew by 2.7 per cent and 0.4 per cent in the second and third quarters of 2011-12. The next year is expected to bring recovery to the Indian economy as it is expected to grow around 7% in 2012-13.

At sectoral level, agriculture and allied activities registered growth of around 2.5%, whereas services sector recorded splendid growth of 9.4% for the year 2011-12. Thus, dip in industrial growth to 3.9% majorly contributed to the declining overall GDP growth.

Inflation being the most variable factor of the purchasing power, being measured by the wholesale price index (WPI) was high during most of the financial year, though it dipped towards the end of the year. However, Monetary Policy decisions were taken by the Reserve Bank of India (RBI) to control inflation and inflationary trends.

The Indian Textiles Industry has an overwhelming presence in the economic life of the Country. Apart from providing one of the basic necessities of life, the textiles industry also plays a pivotal role through its contribution to industrial output, employment generation and export earnings of the Country. The textile industry in India is at the forefront. Indian Textiles industry was growing at 3-4% in the last 6 decades. Under 11th Five Year Plan (FYP) it was projected to accelerate to a growth rate of 16% in value and should reach the value of USD 115 billion (exports USD 55 billion and domestic market USD 60 billion) by 2012. The Indian textile industry is highly dependent on exports and about 27% of the foreign exchange earnings in India is through textiles. The domestic and international markets are on their way upward. Exports are likely to reach USD 32 billion in 2011-12 and domestic market USD 55 billion. Post quota regime, the technology upgradation remains the top strategic focus of the textile sector in order to maintain its competitiveness in the global market.

The Government of India has promoted a number of export promotion policies for the textile sector in the Union Budget 2011-12 and the Foreign Trade Policy 2009-14. This includes the various incentives under Focus Market Scheme and the Focus Product Scheme; broad basing the coverage of Market Linked Focus Product Scheme for textile products to increase the Indian share in the global trade for textile and clothing. The Government has also enhanced the 11th Five Year Plan allocation for TUFS from ₹8000 core to ₹15,404 crore. TUFS has helped catalyse an investment of ₹2 lakh crore since its inception. The additional allocation is expected to catalyse an additional investment of ₹46,900 crore.

Opportunities and Threats

Demographic trends in India are varying, with a rise in disposable income levels, consumer awareness and propensity to spend. Consumer preference has led to enlarged consumption on personal care and lifestyle products as well as branded products. These trends offer huge growth opportunities for companies across a variety of sectors, including textiles. To cater to this growing demand is the biggest challenge for the India's retail sector.

Organized retail is playing a vital responsibility in structuring the Indian domestic market, by the rapid increase of supermarkets, malls, theme stores and franchises across urban India. India thus presents a large and energetic market for textiles and apparels, with a potential for constant growth. Further, the textile sector is highly export driven and considering that the world markets would see an improvement in their economic scenario, recovery in global demand conditions is considered to be the most important growth driver.

Foreign companies have been attracted to Indian market for two major considerations. First, the market size is one of the largest in the world. The consuming class in the finer and super premium segment is increasing significantly over the years and this has drawn the major focus of interest for foreign players. Secondly, foreign companies use India as a low cost production base for third country exports.

However, rapidly mounting inflationary pressures, high input costs continue to dominate the challenges faced by the textile sector in the country. The export oriented nature of the industry makes it vulnerable to global developments and therefore, exchange rate volatility is considered to be a major challenge. The global volatility in the cotton prices has become one of the biggest variable factors in the textile industry causing loss in valuation of the inventory.

BUSINESSES

Maral Overseas Limited (MOL) is one of India's largest vertically integrated textile Company. Its two ultra modern units can produce 1,500 tons of grey yarn, 115 tons of dyed yarn, 400 tons of dyed knitted fabric and 4,00,000 pieces of garments every month even as it constantly innovates to diversify and upgrade its products.

During the financial year ended March 31, 2012, the Company achieved a Turnover of ₹ 535.91 Crores against ₹ 510.39 Crores in the previous year ended the 31st March, 2011 and the operating profit of the Company is ₹ 43.95 Crores against ₹ 59.42 Crores in the previous year. During the year under review, the Company's exports (FOB value) were to the tune of ₹ 334.19 Crore and account for 62.33% of MOL's Turnover. The yarn business accounts for 60% (previous year 65.81%) while knitted fabric and textile made-ups business accounts for 23.60% (previous year 23.32%) and 16.40% (previous year 10.87%) respectively.

The Company has always been focused to create innovative products which are environmentally friendly, socially compliant, fashionable and add aesthetic value to the final product. The Company's effort has been to bridge the gap between Fashion, Environment and Social aspects. The Company expects that demand of textile products will increase with the gradual revival of the world economy.

Yarn Business

The performance of the Yarn Business was depressed during the year due to steep fall in cotton and yarn prices because of weak global economic sentiments. This business contributed ₹ 321.79 crores towards the turnover of the Company and took a hit on its margins substantially.

Knitted Fabric Business

The performance of the Fabric Business was satisfactory during the year, due to fall in price of raw material and strengthening of US Dollar. This business contributed ₹ 126.56 crores towards the turnover of the Company, with better margins.



Garment Business

The performance of the Garment Business made a significant comeback by turning profitable during the financial year and mitigating losses of the Company, due to improved capacity utilization, operational performance and rationalization of customer as well as product profile. This business contributed ₹87.55 crores towards the turnover of the Company.

RISK MANAGEMENT

Market Risk

Seasonality is a factor for the textile industry. It has been observed that the textile units who have command on the volatility of the business have maintained their market position. Further, raw-cotton is the major raw material for the textile industry. It accounts for around 65% of the cost of production and has significant impact on operational performance. A commodity like cotton is price sensitive, hence fluctuations in the prices would impact the procurement pattern. Indian textile units are increasingly influenced by international price movements also affecting the prices of raw-material and finished products thereby impacting realizations and profitability.

Currency Risk

Since the textile industry has a major portion of its revenue from exports, Indian rupee vis-à-vis other currencies such as US Dollar and Euro is important. The industry hedges currency risks by forward currency cover against sale contracts. Hence, movement in foreign currency vis-a-vis rupee has a direct impact on exports realization and import cost.

Regulatory Risk

In the recent past, the Government has implemented various policies and programmes to make the industry globally competitive. However, unfavourable changes in the government policies and the regulatory environment can adversely impact the performance of the Company.

Internal Control Systems and their adequacy

The Company is committed to the concept of internal controls and follows them sincerely. The Company has proper and adequate system of internal controls and policies in all its spheres of activities. The internal controls are handled and supplemented by regular Internal Audit of all the units of the Company which helps in improving efficiency and systems. The Company's Internal Control Systems ensure effective monitoring of operations to make sure that there is optimum utilization of resources and that all assets are safeguarded and protected against loss from unauthorized use and dispositions and that all transactions are authorized, recorded and reported diligently. The Management of the Company reviews the reports of the Internal Auditors in detail. The reports are discussed and reviewed in the Audit Committee and suitable steps to implement their recommendations are taken. An action taken report is also reviewed by the Committee.

Human Resources

The core of MOL's corporate philosophy is centered on its key stakeholders – i.e. employees. The Company acknowledges their valuable contribution towards the success of the organisation and actively encourages and supports their quest for higher performance challenges. At MOL, special attention is given towards putting in place a continuous process of enhancing existing skill levels and competence to keep pace with the Company's growth. Measures are also underway to introduce attitudinal

changes in the employees to prepare them in anticipating the changing demands of the business environment. Moreover, efforts are made to inculcate an understanding of the complex internal and external customer expectations to ensure a better conformance.

The Company had 1710 employees at the end of financial year 2011-12. Industrial relations continued to be cordial during the year.

Corporate Social Responsibility

Corporate Social Responsibility (CSR) is one of the organizational missions of the LNI Bhilwara Group which is committed to provide an environment of ethical and sustainable growth. At Maral Overseas Limited, CSR has been the cornerstone of success right from inception. The Company's objective is to help enrich the quality of life of the community and preserve ecological balance through strong environment consciousness. Company believes that a substantial business success can not be achieved solely through maximizing short term profits. It requires market oriented yet responsible behaviour. Maral has a long tradition of community service and a strong sense of Corporate Social Responsibility towards various stakeholders viz Employees: providing a competitive and challenging work environment that respects his health, having ethical recruitment, remuneration, promotion and other policies that allows him to move to better living conditions, ensuring a safe working environment for them, having fair policies for the solution of employee disputes, providing education to children of its employees; Shareholders: presenting a fair picture of the Company's financial position and profit/loss to the shareholders; Government: providing the necessary information to the government as and when required, timely payment of the due taxes and duties, abiding by the laws and regulations of the land in which the Company operates, contributing to the economy through exports; Customers: Focus on service & reliability which adds value in the eyes of our customers enhancing products quality, ensuring reasonable prices and quick response to market needs; Investors: giving the investors a true and fair picture of the financial condition of the business; Suppliers: making timely payment to the suppliers for the products purchased as well as maintaining an amicable relationship with them; Competitors: indulging in ethical and healthy competition for the betterment of the industry; Society: undertaking community development and area development programmes and creating job opportunities; Environment: ensuring the purchase of environment-friendly supplies, ensuring a pollution-free process of production, having an efficient system for the disposal of waste, making the product and the process of production as environment-friendly as possible, protecting the environment by planting trees, and supporting the community around us.

Cautionary Statement

Certain statements in this Management Discussion and Analysis describing the Company's objectives, projections, estimates and expectations may be 'forward-looking statements' within the meaning of applicable laws and regulations. Forward-looking statements are identified in this report by using words like 'anticipates', 'believes', 'expects', 'intends' and similar expressions in such statements. Although we believe our expectations are based on reasonable assumptions, these forward-looking statements may be influenced by numerous risks and uncertainties that could cause actual outcomes and results to be materially different from those expressed or implied. Some of these risks and uncertainties have been discussed in the section on 'Risk Management'. The Company takes no responsibility for any consequence of decisions made based on such statements, and holds no obligation to update these in the future.

DIRECTORS' REPORT

DIRECTORS' REPORT

Your Directors have pleasure in presenting the Twenty Third Annual Report of the Company and the audited financial statements for the year ended the 31st March, 2012.

Financial Results

		(₹ in Crore)
	31.03.12	31.03.11
	Current	Previous Year
	Year	
Turnover	535.91	510.39
Profit/(Loss) from operations	(1.95)	12.87
Less: Taxation	-	_
Profit / (Loss) after Tax	(1.95)	12.87
Add: Balance brought forward from	(112.96)	(123.73)
previous year		
Add: Transfer from General Reserve	3.71	
•••••••••••••••••••••••••••••••••••••••	(111.20)	(110.86)
Appropriations:		
Proposed Dividend	1.51	1.81
Tax on Proposed Dividend	0.25	0.29
Balance carried to Balance Sheet	(112.96)	(112.96)

Dividend

The Company has received the approval of Ministry of Corporate Affairs under section 205A(3) of the Companies Act, 1956 to pay the dividend out of reserves on 8% Cumulative Redeemable Preference Shares (CRPS). Accordingly, your Directors recommend to the Annual General Meeting, a preference dividend @ 8% p.a. i.e ₹ 8/- per share on 18,85,400 Cumulative Redeemable Preference Shares (CRPS) of ₹ 100/- each issued to the Banks pursuant to the Corporate Debt Restructuring (CDR) Scheme approved by the CDR Cell under the aegis of Reserve Bank of India.

The dividend on CRPS will absorb ₹176 Lacs (inclusive of distribution tax). A proposal for declaration of the dividend on 8% CRPS will be placed before the shareholders at the ensuing Annual General Meeting.

No dividend is recommended on 3% CRPS held by promoters as well as Equity Shares of the Company.

Operations

During the year under review the operations of the Company got affected on account of high volatility in cotton prices in the first half of the financial year under review and unremunerative realisations. This affected the profitability of the Company to a great extent coupled with other factors such as increased competition from the neighbouring Countries and recession in the global demand. The adverse results were further affected by mark to market loss on account of foreign exchange booking on account of export orders due to depreciation of Indian Rupee against US dollar.

Your Directors took several measures to over come the situation by adhering to cost cutting measures and by increasing the operational efficiencies. Your Directors feel pleasure in informing the members that operations of the Company showed recovery in the last quarter of the financial year under review.

Your Directors are hopeful that the Current Financial year will reflect positive trend in operational performance and profitability of the Company as evident from the results for the first half of the current financial year.

The Company achieved a Turnover of ₹535.91 Crores for the year ended the 31st March, 2012 against ₹510.39 Crores in the previous year ended the 31st March, 2011. The Company achieved an operating profit of ₹43.95 Crores against ₹59.42 Crores in the previous year.

During the period under review, your Company has been able to achieve a production of 16004 MT of cotton yarn (16562 MT), 1108 MT of dyed yarn (1117 MT), 3457 MT of grey knitted fabric (3050 MT), 4085 MT of processed fabric (3992 MT) and 45.44 lakhs pieces of textile made-ups (36.63 lakhs pieces). Due to adverse business condition the spinning unit had to be partially closed for 68 days in July/August, 2011 leading to a loss in production of 524.31 MT.

Industry Scenario

With the high volatility in commodity prices, high interest rates and power costs and slack in demand in the key export markets, the textile and clothing industry has been facing tough times since the last one year. On global front the economic disruptions in the US and euro-zone on account of sustained weakness of demand sentiments, increasing commodity prices, overheating in certain emerging markets, geopolitical tensions and questions raised by rating agencies on the US economy contributed to the diminished performance of the textile industry. However, the last quarter of the year under review has brought marginal relief to the industry due to stability in the commodity prices and a slight improvement in global demand.

Your Directors hope that the improved market conditions and with the necessary corrective measures being taken, Company would be able to report improved performance in coming years.

Directors

Shri D. N. Davar and Dr. Kamal Gupta, Directors, retire by rotation and being eligible, offer themselves for reappointment.

Auditors

M/s. Doogar & Associates and M/s. Ashim & Associates, Chartered Accountants, Auditors of the Company, retire at the conclusion of the ensuing Annual General Meeting of the Company, and are eligible for re-appointment.

The observations of the Auditors are explained wherever necessary, in the appropriate notes to the accounts.

Upto financial year 1999-2000, the Company was treating plant & machinery of spinning unit as continuous process plant and, was accordingly charging depreciation based on an estimated useful life of 18 years. The estimated useful life was revised to 13 years on the basis of the then available technology indicators. From 2008-2009, based on usage, technology and efficiency parameters, the Company, in order to reflect a more appropriate preparation/ presentation of



financial statements, has revised the estimated useful life of such plant & machinery by reinstating the same to 18 years.

The Company, during the period 2008-2009, reported its potential sickness to the Board for Industrial and Financial Reconstruction in accordance with the Section 23(1)(a)(ii) of the Sick Industrial Companies (Special Provisions) Act, 1985 (SICA). Your Directors further state that with the corrective/effective measures taken your Company has made cash profits in the financial year ended March 31, 2012 and preceding two financial years.

Corporate Governance

Report on Corporate Governance along with the Certificate of Auditors, M/s. Doogar & Associates and M/s. Ashim & Associates, Chartered Accountants, confirming compliance of conditions of Corporate Governance as stipulated under Clause 49 of the Listing Agreement, forms part of the Annual Report.

Management Discussion and Analysis Report

Management Discussion and Analysis Report, as required by Clause 49 of listing agreement, forms part of the Annual Report.

Internal Control Systems

Your Company has in place adequate systems of internal control and procedures covering all financial and operating functions. The Audit Committee reviews the Internal Audit Reports and ensures that the Internal Control Systems are in place and functioning effectively in the organization to help ensure that applicable statutes and regulations are complied with and recommends to the Board any changes in the system of Internal Controls, procedures and practices which they determine to be appropriate. Details on the composition and functions of the Audit Committee can be found in the chapter on Corporate Governance of the Annual Report.

Particulars of Employees

There was no employee drawing remuneration in excess of limits prescribed under section 217 (2A) of the Companies Act, 1956 read with Companies (Particulars of Employees) Rules, 1975 and any amendment thereto.

Energy Conservation, Technology Absorption and Foreign Exchange Earnings and Outgo

The particulars relating to conservation of Energy, Technology Absorption and Foreign Exchange Earnings and Outgo as required under Section 217(1)(e) of the Companies Act, 1956, read with Companies (Disclosure of particulars in the report of Board of Directors) Rules, 1988, are given as per Annexure - I to the Directors' Report.

Directors' Responsibility Statement

Pursuant to Section 217 (2AA) of the Companies Act, 1956, the Directors state that:

- in the preparation of the annual accounts, the applicable accounting standards have been followed;
- appropriate accounting policies have been selected and applied consistently and they have made judgments and estimates that are reasonable and prudent, so as to give a true and fair view of the state of affairs of the Company on 31st March 2012, and of the profit or loss of the Company for the year ended on that date;
- proper and sufficient care has been taken for the maintenance of adequate accounting records in accordance with the provisions of the Companies Act, 1956, for safeguarding the assets of the Company and for preventing and detecting fraud and other irregularities;
- the Annual Accounts have been prepared on a going concern basis.

Acknowledgements

Your Directors take this opportunity to express their appreciation for the assistance and continued support of the Customers, Suppliers, Bankers, Financial Institutions, Central and State Governments and Shareholders. Your Directors also acknowledge the dedicated service rendered by the Employees of the Company at all levels.

For and on behalf of the Board

Ravi Jhunjhunwala Chairman DIN -00060972

Noida (U.P) 29th October, 2012

ANNEXURE - I TO DIRECTORS' REPORT

Statement of particulars pursuant to Companies (Disclosure of particulars in the report of Board of Directors) Rules, 1988.

I. CONSERVATION OF ENERGY

(a) Energy Conservation measures taken:

- 1. Installation of VFD in Humidification Plant for Pump.
- 2. VFD Installation for ID & FD Fans in Thermopack & Boiler.
- 3. Replacement of Main Motor of Unit 5 R/F with 55KW Energy Efficient motor and Inverter.
- 4. Installation of 45 KW VFD and energy efficient motor at Unit 4 Ring frame machine.
- 5. Augmentation & Modernization of effluent treatment plant.
- 6. Replacement of rewound motors by new energy efficient motors.
- 7. Automation of combustion system in thermopack for reduction in coal consumption and carbon emission.
- 8. Replacement of Air preheater of Thermopack to reduce coal consumption and carbon emission.
- 9. Switching of connection for Narmada Pumping station from non industrial to industrial feeder in order to reduce carbon emission.

(b) Additional Investment & proposals, if any, being implemented for reduction of consumption of energy:

- 1. Metering system for power measurement in Ring frame machine.
- 2. To replace the existing continuous suction with intermittent suction at Bale press area of Unit 5.
- 3. Control and monitoring of compressed air.
- 4. To replace Energy efficient VFD operated compressor with the existing compressor for Ring frame high pressure line.
- 5. Switching of fuel from coal to biomass for CDM consideration in Thermopack.

(c) Impact of measures at (a) & (b) for reduction of energy consumption and consequent impact on the cost of production of goods.

The Company will improve energy efficiency at plant thereby ensuring reduction of carbon emissions. The Company will also undertake CDM initiative.

INFORMATION AS PRESCRIBED IN FORM A

(A) POWER AND FUEL CONSUMPTION

	Current Yea 2011-1		evious Year 2010-11
1. Electricity		• • • • • • • • • • •	• • • • • • • • • • • • •
a. Purcha	sed		
Units	11,190,25	0	8,056,798
Total a	mount (₹) 56,604,80	2	38,993,377
Rate U	nit (₹) 5.0	6	4.84
b. Own C	ieneration		
(i) Th	nrough Diesel Generator		
Uı	nits 641,92	0	3,116,526
Uı	nits / Litre of HSD / FO 3.1		3.90
	ost / Unit 14.5		7.22
	rough Thermal Power Plant		
	nits 61,234,40	0	65,966,830
	nits / Kg. of Coal 1.0		1.00
G			-
Co	ost / Unit 4.0	3	3.46
c. Sale			
Units	185,65	0	4,497,818



		Current Year 2011-12	Previous Year
• • • • • • • • • • • • • • • • • • • •		2011-12	2010-11
2.	Coal		
	Quantity MT	73,009,017	77,467,421
	Total Cost	297,845,339	270,172,568
	Average Rate / KG	4.08	3.49
3.	Furnace Oil / HSD/LDO		
•	Quantity KL	711	1,150
***************************************	Total Cost	27,243,650	33,330,637
•	Average Rate / Litre	38.33	28.98
4.	Other / Internal generation	N.A.	N.A.
B) CO	INSUMPTION PER UNIT OF PRODUCTION		
I)	Electricity		
***************************************	Cotton Yarn (Kg.)	3.35	3.28
***************************************	Knitted Fabric (Kg.)	0.33	0.35
***************************************	Processed Fabric (Kg.)	1.24	1.16
***************************************	Garment (Pc.)	0.20	0.29
•••••	Yarn Dyeing (Kg.)	2.00	1.94

II. TECHNOLOGY ABSORPTION

A. RESEARCH AND DEVELOPMENT

The Company has a central development department, which undertakes products development activities for new products. During the period under review, the Company focused on production of more value added Yarn and Fabric. Besides this, the Company has a Quality Assurance Cell.

B. EXPENDITURE INCURRED ON R&D

₹/Lac

	Current year	Previous year
Capital	0.56	50.22
Recurring	141.65	98.47
Total	142.21	148.69
Total R&D expenditure as percentage of total turnover	0.27%	0.29%

C. TECHNOLOGY ABSORPTION, ADAPTION AND INNOVATION

1 Efforts in brief, made towards technology absorption and innovation

The Company has continued efforts in reducing the cost as well as enhance the capacity utilization by improving the quality and process time in dyed fabric and Yarn Division.

2 Benefit derived as a result of the above efforts

The Company has produced more value added export quality fabric and yarn in the competitive environment.

3 In case of recently imported technology, the requisite information in brief

The Company has purchased new technology DM light in order to reduce energy consumption, improve quality and reduce carbon emission in fabric division.

III. FOREIGN EXCHANGE EARNINGS AND OUTGO.

The Company is exporting Yarn, Fabric and Garments. The Company is working upon the Export Product - Mix by increasing value added items on perpetual basis. During the year, the Company has earned Foreign Exchange of ₹ 33,418.50 Lac at FOB Price against an Outgo of ₹ 2,021.44 Lac compared to the previous year's Foreign Exchange Earning of ₹ 33,868.69 Lac and Outgo of ₹ 1,941.75 Lac.

REPORT ON CORPORATE GOVERNANCE

1. Company's Philosophy on Corporate Governance

Corporate Governance is a tool to enhance the value of the stakeholders. Corporate Governance practice has helped the Company in achieving the goals in the most prudent and sustainable manner. It helps in attainment of highest level of transparency, accountability and equity in all its operation and interaction with the Shareholders. It ensures adherence to mandatory practices and compliances of laws and regulations. Therefore, the Company follows Corporate Governance envisaging timely disclosures, attainment of high level of transparency and has a strong and professional Board which seeks to achieve shareholders' trust and maximize shareholders' value.

2. Board of Directors

The present strength of the Board is Six Directors, comprising of the Chairman-Emeritus, Chairman, Managing Director and three Independent Directors. The Chairman-Emeritus, Chairman and the Managing Director are Promoter Directors. The Managing Director is Executive and all the other Directors are Non-Executive. All the three Independent Directors are professionals and have expertise in their respective functional areas.

The Composition of the Board, their attendance at the Board Meetings held during the year alongwith the number of Directorships, Memberships held in various Committees in other Companies during the financial year ended the 31st March, 2012, are given below:

Name	Title	Category	No. of Meetings				
			Held	Attended	Directorships*		Committee Chairmanships
Shri L. N. Jhunjhunwala	Chairman-Emeritus	Promoter – Non-Executive	4	0	6	2	1
Shri Ravi Jhunjhunwala	Chairman	Promoter – Non-Executive	4	4	12	4	2
Shri Shekhar Agarwal	Managing Director	Promoter – Executive	4	4	5	3	0
Shri D. N. Davar	Director	Independent – Non-Executive	4	4	13	8	5
Dr. Kamal Gupta	Director	Independent – Non-Executive	4	4	6	7	3
Shri P.S. Dasgupta	Director	Independent – Non-Executive	4	4	8	8	2

^{*} Excludes Directorships held in private limited companies, Foreign Companies, Membership of Management Committee of various chambers/bodies/section 25 Companies.

None of the Directors is a member of more than 10 Board level committees and Chairman of 5 such committees.

Independent Director means Director as mandated in Clause 49 of the Listing Agreement.

The Board of Directors meets regularly throughout the financial year. The meetings of the Board of Directors during the financial year ended 31st March, 2012 were held on the 26th April, 2011, 26th July, 2011, 25th October, 2011 and the 24th January, 2012.

The previous Annual General Meeting of the Company was held on the 22nd September, 2011 and was attended by Dr. Kamal Gupta, Chairman of the Audit Committee.

The information placed before the Board includes:

The Board has complete access to all information with the Company. The following information is regularly provided to the Board:

- Annual operating plans & budgets and any update thereof.
- Capital budgets and any updates thereof.
- Quarterly results for the Company and operating divisions and business segments.
- Minutes of the meetings of the Audit Committee and other Committees of the Board.
- Information on recruitment and remuneration of senior officers just below the level of Board, including the appointment or removal of Chief Executive Officer, Chief Financial Officer and Company Secretary.
- Materially important show cause, demand, prosecution notices and penalty notices.
- Fatal or serious accidents, dangerous occurrences, any material effluent or pollution problems.
- Any material default in financial obligations to and by the Company, or substantial non-payment for goods sold by the Company.
- Any issue, which involves possible public or product liability claims of substantial nature, including any judgement or order which, may have passed strictures on the conduct of the Company or taken an adverse view regarding another enterprise that can have negative implications on the Company.
- Details of any joint venture or collaboration agreement.
- Transactions that involve substantial payment towards goodwill, brand equity or intellectual property.
- Significant labour problems and their proposed solutions. Any significant development in human resources/industrial relations front
 like signing of wage agreement, implementation of voluntary retirement scheme etc.
- Sale of material nature of investments, subsidiaries, assets which is not in the normal course of business.

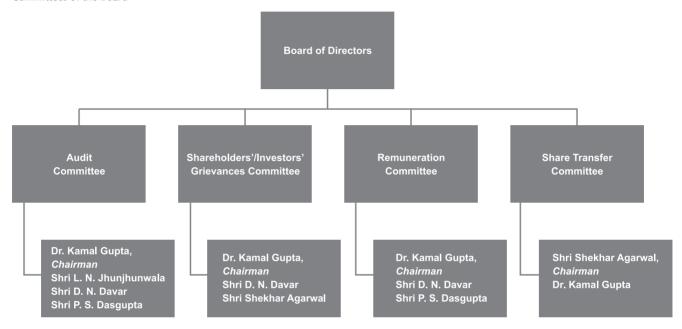
[#] Includes Audit and Shareholders'/Investors' Grievance Committees only.

Includes Committee Chairmanships.



- Quarterly details of foreign exchange exposures and the steps taken by Management to limit the risks of adverse exchange rate movement, if material.
- Non-compliance of any regulatory, statutory nature or listing requirements and shareholders service such as non-payment of dividend, delay in share transfer etc.
- Details of investment of surplus funds available with the Company.

Committees of the Board



3. Audit Committee

The Audit Committee of members of the Board comprises of following Four Directors as on the 31st March, 2012:

- 1) Shri L. N. Jhunjhunwala
- 2) Dr. Kamal Gupta
- 3) Shri D. N. Davar
- 4) Shri P. S. Dasgupta

All the members of the Audit Committee are Non-Executive Directors. Shri L. N. Jhunjhunwala, Chairman-Emeritus is a Promoter Director. The other Directors are Independent Directors with Dr. Kamal Gupta being the Chairman of the Audit Committee.

Dr. Kamal Gupta, Chairman of the Audit Committee, possesses high degree of accounting and financial management expertise and all members of the Committee have sound accounting and financial knowledge.

The Company Secretary of the Company is the Secretary to the Committee. Invitees to the Audit Committee include the Chief Financial Officer, Chief Coordinator- Internal Audit and the representatives of the Statutory Auditors and Internal Auditors.

The functions of the Audit Committee include the following:

- Oversight of the Company's financial reporting process and the disclosure of its financial information to ensure that the financial statement is correct, sufficient and credible.
- Recommending to the Board, the appointment, re-appointment and, if required, the replacement or removal of the statutory auditor
 and the fixation of audit fees.
- · Approval of payment to statutory auditors for any other services rendered by the statutory auditors.
- Reviewing, with the management, the annual financial statements before submission to the Board for approval, with particular reference to:
 - Matters required to be included in the Directors' Responsibility Statement to be included in the Board's report in terms of clause (2AA) of Section 217 of the Companies Act, 1956.

- Changes, if any, in accounting policies and practices and reasons for the same.
- Major accounting entries involving estimates based on the exercise of judgment by management.
- Significant adjustments made in the financial statements arising out of audit findings.
- Compliance with listing and other legal requirements relating to financial statements.
- Disclosure of any related party transactions.
- Qualifications in the draft audit report.
- Reviewing, with the management, the quarterly financial statements before submission to the Board for approval.
- Reviewing, with the management, the statement of uses / application of funds raised through an issue (public issue, rights issue, preferential issue, etc.), the statement of funds utilized for purposes other than those stated in the offer document / prospectus / notice and the report submitted by the monitoring agency monitoring the utilisation of proceeds of a public or rights issue, and making appropriate recommendations to the Board to take up steps in this matter.
- Reviewing, with the management, performance of statutory and internal auditors, adequacy of the internal control systems.
- Reviewing the adequacy of internal audit function, if any, including the structure of the internal audit department, staffing and seniority of the official heading the department, reporting structure coverage and frequency of internal audit.
- Discussion with internal auditors any significant findings and follow up there on.
- Reviewing the findings of any internal investigations by the internal auditors into matters where there is suspected fraud or irregularity or a failure of internal control systems of a material nature and reporting the matter to the Board.
- Discussion with statutory auditors before the audit commences, about the nature and scope of audit as well as post-audit discussion to ascertain any area of concern.
- To look into the reasons for substantial defaults in the payment to the depositors, debenture holders, shareholders (in case of non payment of declared dividends) and creditors.
- Approval of appointment of CFO (i.e., the whole-time Finance Director or any other person heading the finance function or discharging that function) after assessing the qualifications, experience & background etc. of the candidate.
- Carrying out any other function as is mentioned in the terms of reference of the Audit Committee.

MOL has systems and procedures in place to ensure that the Audit Committee mandatorily reviews:

- Management discussion and analysis of financial condition and results of operations.
- Statement of significant related party transactions (as defined by the Audit Committee), submitted by management.
- Management letters / letters of internal control weaknesses issued by the statutory auditors.
- Internal audit reports relating to internal control weaknesses.
- The appointment, removal and terms of remuneration of the Chief internal auditor shall be subject to review by the Audit Committee.
- Whenever applicable, the uses/applications of funds raised through public issues, rights issues, preferential issues by major category (capital expenditure, sales and marketing, working capital etc), as part of the quarterly declaration of financial results.
- If applicable, on an annual basis, statement certified by the statutory auditors, detailing the use of funds raised through public issues, rights issues, preferential issues for purposes other than those stated in the offer document/prospectus/notice.

Pursuant to its terms of reference, the Audit Committee is empowered to:

- Investigate any activity within its terms of reference and to seek any information it requires from any employee.
- Obtain legal or other independent professional advice and to secure the attendance of outsiders with relevant experience and expertise, when considered necessary.

The Audit Committee of the Company met four times during the period under review. The meetings were held on the 26th April, 2011, 26th July, 2011, 25th October, 2011 and the 24th January, 2012. The attendance of the Committee members at these meetings was as follows:

Name of the Member	No. of Meetings Held	No. of Meetings Attended
Shri L. N. Jhunjhunwala	4	0
Dr. Kamal Gupta	4	4
Shri D. N. Davar	4	4
Shri P. S. Dasgupta	4	4



4. Remuneration Committee

In addition to being compliant with all the mandatory provisions of Clause 49 of the Listing Agreement, Company has put in place non mandatory recommendations like "Remuneration Committee".

The Remuneration Committee comprised of following three Non-Executive Independent Directors as on the 31st March, 2012:

- Dr. Kamal Gupta
- 2) Shri D.N. Davar
- 3) Shri P.S. Dasgupta

Dr. Kamal Gupta is the Chairman of this Committee.

The composition of the Remuneration Committee remained unchanged during the year ended the 31st March, 2012. Further no meeting of Remuneration Committee was required to be held.

Remuneration Policy

The compensation terms of Executive Directors are recommended by the Remuneration Committee constituted by the Board of Directors of the Company and thereafter approved by the Shareholders in the General Meeting. The remuneration committee recommends the remuneration based on the criteria such as responsibilities given, past track record of performance, industry standards and various other factors. The Non-Executive Directors are paid sitting fee for attending the Board Meetings as well as other committee meetings.

Remuneration Paid or Payable to Directors as on 31.03.2012

(Amt. in ₹)

Name of Director	Category	Sitting fee	Salaries, allowances and perquisites #	Commission	Total
Shri L. N. Jhunjhunwala	Promoter – Non-Executive	-	-	-	-
Shri Ravi Jhunjhunwala	Promoter – Non-Executive	80,000	-	-	80,000
Shri Shekhar Agarwal*	Promoter – Executive	-	48,88,000	-	48,88,000
Dr. Kamal Gupta	Independent – Non-Executive	3,60,000	-	-	3,60,000
Shri D. N. Davar	Independent – Non-Executive	2,40,000	-	-	2,40,000
Shri P. S. Dasgupta	Independent – Non-Executive	1,60,000	-	-	1,60,000

[#] includes retirement benefits excluding leave encashment & gratuity.

During the year ended 31st March, 2012, the Company did not advance any loans to any of its Directors. The Company does not have any Stock Option Scheme.

Equity Shares and Convertible Instrument Held By Non-Executive Directors as on the 31st March, 2012.

Name of Director	Category	Number of Shares held	Convertible Warrant
Shri L. N. Jhunjhunwala	Promoter – Non-Executive	Nil	Nil
Shri Ravi Jhunjhunwala	Promoter – Non-Executive	Nil	Nil
Dr. Kamal Gupta	Independent – Non-Executive	1,000	Nil
Shri D. N. Davar	Independent – Non-Executive	1,000	Nil
Shri P. S. Dasgupta	Independent – Non-Executive	Nil	Nil

The Non-Executive Directors are paid sitting fees for attending the Board meetings as well as Committee meetings. There were no other pecuniary relationships or transactions of the Non-Executive Directors vis-à-vis the Company.

5. Shareholders' / Investors' Grievances Committee

The Company's Shareholders' / Investors' Grievances Committee comprised of following Directors as on the 31st March, 2012:

- 1) Dr. Kamal Gupta Independent Director
- 2) Shri D. N. Davar Independent Director
- 3) Shri Shekhar Agarwal Managing Director

Dr. Kamal Gupta is the Chairman of this Committee and the Company Secretary of the Company is the Compliance Officer. The terms of reference of the Committee include redressal of Shareholders' and Investors' complaints relating to transfer and transmission of shares, non-receipt of Annual Reports, Dividend Warrants and to ensure expeditious share transfer process. The Committee also reviews the status of Investors' grievances and redressal mechanism.

The Committee met four times during the year ended the 31st March, 2012 on the 26th April, 2011, 26th July, 2011, 25th October, 2011 and the 24th January, 2012.

^{*} Shri Shekhar Agarwal, Managing Director holds 1.82% of Equity Shares as on 31.03.2012 in the Company.

Details of Shareholders'/Investors' Grievances Committee

Name of the Member	Category	No. of Meetings held during tenure	No. of Meetings Attended
Dr. Kamal Gupta	Independent – Non-Executive	4	4
Shri D. N. Davar	Independent – Non-Executive	4	4
Shri Shekhar Agarwal	Promoter – Executive	4	4

The Company received 5 Complaints during the year ended the 31st March, 2012 all of which were redressed / answered to the satisfaction of the shareholders. No Investor Grievance remained unattended / pending for more than 30 days. There were no complaints pending disposal as on the 31st March, 2012. No request for dematerialisation of Equity Shares of the Company was pending for approval as at the 31st March, 2012.

Details of Shareholders' / Investors' Queries and Grievances received and attended by the Company

SI. No.	Nature of Query/Complaint	Pending as on 1 st April, 2011	Received during the year	Addressed during the year	Pending as on 31st March, 2012
1.	Transfer / Transmission / Issue of Duplicate Shares	=	=	-	-
2.	Non-receipt of Dividend & Non-receipt of Annual Report	-	5	5	-
3.	Dematerialization / Rematerialization of shares	-	-	-	-

The Company also has a Share Transfer Committee to look after requests for transfer/ transmission of equity shares, issue of duplicate share certificates, consolidation / split / replacement of share certificates and for re-materialisation of shares. The Share Transfer Committee presently comprises of:

- 1) Shri Shekhar Agarwal
- 2) Dr. Kamal Gupta

The Share Transfer Committee of the Company meets periodically under the chairmanship of Shri Shekhar Agarwal, Managing Director. All valid requests for share transfer received during the year were attended by the Company within the stipulated time limit.

The Board of Directors has also delegated the authority to approve the share transfers to Shri Shekhar Agarwal, Managing Director and Shri P. S. Puri, Chief Financial Officer who attend and approve the share transfer requests on a fortnightly basis.

6. Management

The Management Discussion and Analysis Report forms part of the Annual Report.

During the financial year ended the 31st March, 2012, there were no material financial or commercial transactions by the Company with its Promoters, Directors, Management or relatives, etc. that may have potential conflict with the interests of the Company at large.

As required by Accounting Standards (AS) - 18, the details of related party transactions are given in Note 2.9.8 to the Annual Accounts.

7. General Body Meetings

The details of the location and time of the Annual General Meetings held during the preceding 3 years are as follows:

Annual General Meetings (AGM)

Date of AGM	Relevant Financial Year	Venue / Location where held	Time of Meeting	Special Resolution
23 rd December, 2009	2008-2009	Maral Sarovar, V& P.O. Khalbujurg, Tehsil Kasrawad, Distt. Khargone Madhya Pradesh – 451660	2:30 P.M	Approval to issue of Shares under Section 81(1A) of the Companies Act, 1956.
14 th September, 2010	2009-2010	Maral Sarovar, V& P.O. Khalbujurg, Tehsil Kasrawad, Distt. Khargone Madhya Pradesh – 451660	10:30 A.M	Approval for the reappointment of Shri Shekhar Agarwal as Managing Director of the Company for a period starting from 1st January, 2011 to 31st March, 2013.
22 nd September, 2011	2010-2011	Maral Sarovar, V& P.O. Khalbujurg, Tehsil Kasrawad, Distt. Khargone Madhya Pradesh – 451660	11:00 A.M	Altered the Articles of Association regarding the service of notice and documents to any member of the Company, either by post or through electronic mode or by personal delivery.

During the year ended 31st March 2012, no resolution was required to be passed through Postal Ballot.

8. Disclosures:

(i) Basis of Related Party Transactions:

- A statement in summary form of transactions with related parties in the ordinary course of business.
- Details of material individual transactions with related parties which are not in the normal course of business.
- Details of material individual transactions with related parties or others, which are not on an arm's length basis along with management's justification for the same.



(ii) Disclosure of Accounting Treatment:

In preparation of Financial statements a similar treatment as given in the Accounting Standards has been followed. The Company has followed the guidelines of Accounting Standards laid down by the Institute of Chartered Accountants of India (ICAI) in preparation of its Financial Statements.

(iii) Board Disclosures - Risk Management:

The Board has also laid down the procedures to inform the Board Members about the Risk assessment and minimization procedures.

(iv) Non Compliance by the Company:

No penalties/strictures were imposed on the Company by the Stock Exchanges or SEBI or any statutory authority relating to capital markets during the last three years.

(v) Compliance with Mandatory and Non-mandatory Requirements:

The Company is compliant with the applicable mandatory requirements of Clause 49 of the Listing Agreements. A certificate from Statutory Auditors to this effect is enclosed in the Annual Report. The Company has also complied to an extent with the non-mandatory requirements of Clause 49 of the Listing Agreements such as constitution of a Remuneration Committee.

9. Initiatives on Prevention of Insider Trading Practices

The Company has a policy prohibiting Insider Trading in conformity with applicable regulations of the Securities and Exchange Board of India (SEBI). Necessary procedures have been laid down for directors, officers and designated employees, for trading in the securities of the Company. The policy and the procedures are periodically communicated to the employees who are considered as insiders of the Company. Trading Window closures, when the designated employees are not permitted to trade in the securities of the Company, are intimated to all designated employees, in advance, whenever required.

10. Code of Conduct

A code of conduct, evolved in line with the industry practices was adopted by the Board. A copy of code of conduct has been placed on the Company's website www.maraloverseas.com. All members of the Board and Senior Management have confirmed compliance with the code of conduct for the year under review.

11. CEO/CFO certification

In terms of Clause 49 of the Listing Agreement, the certification of CEO / CFO on the financial statements for the year form part of this Annual Report.

12. Means of Communication

The quarterly and annual audited results are sent immediately to the Stock Exchanges after they are approved by the Board of Directors. The Company publishes its results in at least one prominent national and regional newspaper. The same are also displayed on Company's website at www.maraloverseas.com.

The Company has designated an email-id maral.investor@lnjbhilwara.com.

13. Shareholders

Re-Appointments of Directors

Five of the Directors of your Company are liable to retire by rotation. Of these Directors, at least one-third retires every year and if eligible, propose themselves for the re-appointment. This year, Shri D. N. Davar and Dr. Kamal Gupta, are retiring by rotation and being eligible, offer themselves for re-appointment in the Annual General Meeting. Their brief resume is given below:

Shri Dharmendar Nath Davar

Shri Davar is an eminent professional who had started his career from Punjab National Bank as Superior Service Officer and left the services of PNB as Sr. Manager - Incharge of the Loan Department in 1968. Thereafter, he joined the IFCI as Sr. Manager in 1968 and retired as Executive Chairman in 1992 from IFCI. During the Tenure of Chairman of IFCI, he was on the Board and Executive Committee of IDBI, IRBI for nearly 8 years and also on the Board of LIC Housing Finance Co. He had been part time Consultant to the World Bank, UNIDO and KFW. Presently, he is on the Board of several reputed companies, training institutions and non-government (social) organizations.

Dr. Kamal Gupta

Dr. Kamal Gupta is an Independent Director of the Company and joined the Board on the 13th July, 1991. He is a qualified Chartered Accountant. He was earlier Technical Director of the Institute of Chartered Accountants of India. He has expertise in the areas of Finance, Accounting and Corporate Laws.

Details of Directorships held in other Companies

Directors' Name	Name of the company in which Directorship held *	Committee Chairmanship	Committee Membership
Shri D. N. Davar	Ansal Properties & Infrastructure Ltd.	Audit Committee	-
	Adyar Gate Hotel Ltd	-	-
	CIMMCO Ltd.	_	Audit Committee
	Hero Fincorp Ltd.	Audit Committee	-
	HEG Ltd.	Audit Committee	-
	Indo-Continental Hotels & Resorts Ltd.	-	-
	Landmark Property Development Co. Ltd.	-	-
	OCL India Limited	Audit Committee	-
	Parsvnath Hotels Ltd.	-	-
	Parsvnath SEZ Ltd.	-	-
	RSWM Ltd.	-	Audit Committee Shareholders' / Investors' Grievances Committee
	Sandhar Technologies Ltd.	-	_
	Titagarh Wagons Ltd.	Audit Committee	_
Dr. Kamal Gupta	AD Hydro Power Ltd	_	Audit Committee
	Bhilwara Energy Ltd.	-	_
	HEG Ltd.	-	Audit Committee Shareholders' / Investors' Grievances Committee
	Malana Power Company Ltd.	-	Audit Committee
	PNB Gilts Ltd.	Audit Committee	-
	RSWM Ltd.	Audit Committee Shareholders' / Investors' Grievances Committee	-

^{*} Excludes Directorships held in Private Limited Companies, Foreign Companies, Membership of Management Committee of various chambers / Bodies / Section 25 Companies



SHAREHOLDERS' INFORMATION

1. Annual General Meeting:

Day, Date and Time : Friday, 21st December 2012, 11.30 A.M.

Venue : Maral Sarovar, V. & P. O. Khalbujurg, Tehsil Kasrawad,

Distt. Khargone - 451 660, Madhya Pradesh.

2. Financial Calendar:

Financial year : April, 2011 to March, 2012.

Quarterly Financial reporting : Within 45 days from the end of each quarter except fourth quarter when audited

annual results are published within 60 days.

3. Dates of Book Closure : 14th December, 2012 (Friday) to 21st December, 2012 (Friday) (Both days inclusive).

4. Equity Dividend Payment Date : N/A

5. Listing of Equity Shares on Stock Exchange:

1) Bombay Stock Exchange Ltd. (BSE)-Phiroze Jeejeebhoy Towers, Dalal Street, Mumbai-400 001.

2) National Stock Exchange of India Ltd. (NSE)- Exchange Plaza, Bandra-Kurla Complex, Bandra (East), Mumbai - 400 051.

Listing fee as prescribed has been paid to the National Stock Exchange of India Limited and Bombay Stock Exchange Ltd. upto 31st March, 2013.

6. Stock Code:

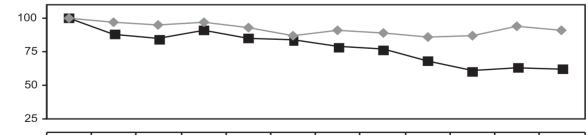
Bombay Stock Exchange Ltd. (BSE) : 521018
National Stock Exchange of India Ltd. (NSE) : MARALOVER

7. Stock Market Data:

Share Price of Maral Overseas Limited at BSE /NSE in 2011-12

Months	Bomb	oay Stock Exchange	Ltd.	National	Stock Exchange of	India Ltd.
	High	Low	Volume	High	Low	Volume
Apr-11	17.59	13.01	1,57,186	18.45	14.65	1,51,838
May-11	15.50	12.70	1,08,166	16.45	12.75	1,03,863
June-11	14.91	12.59	68,787	15.20	10.35	1,11,864
July-11	16.06	11.50	1,64,371	16.00	12.00	1,91,849
Aug-11	14.97	10.35	99,215	14.85	10.45	70,680
Sep-11	14.74	10.70	66,266	15.45	10.55	68,999
Oct-11	13.85	11.61	18,786	14.00	11.50	29,842
Nov-11	13.50	8.68	37,202	13.60	8.15	50,884
Dec-11	11.50	8.00	30,913	12.50	8.05	34,139
Jan-12	10.70	8.40	41,497	10.55	8.15	36,419
Feb-12	11.10	9.80	53,650	11.20	9.65	43,687
Mar-12	10.95	8.75	73,302	10.90	8.30	92,303

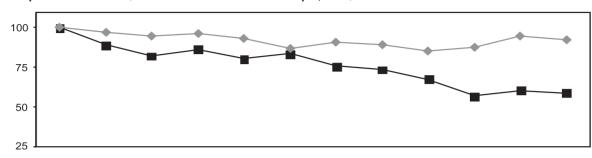
Performance in comparison with BSE Sensex (Both series indexed to 100 as on April, 2011)



	A	Apr-11	May-11	Jun-11	Jul-11	Aug-11	Sep-11	Oct-11	Nov-11	Dec-11	Jan-12	Feb-12	Mar-12
─── MOL (Hi	gh) 1	100.00	88.12	84.76	91.30	85.11	83.80	78.74	76.75	65.38	60.83	63.10	62.25
→ Sensex	(High) 1	100.00	97.19	95.27	96.57	93.08	86.88	90.39	89.36	85.83	87.12	93.50	91.06

Source: Bombay Stock Exchange Ltd.

Performance in comparison with NIFTY (Both series indexed to 100 as on April, 2011)



	Apr-11	May-11	Jun-11	Jul-11	Aug-11	Sep-11	Oct-11	Nov-11	Dec-11	Jan-12	Feb-12	Mar-12
─■ MOL (High)	100.00	89.16	82.38	86.72	80.49	83.74	75.88	73.71	67.75	57.18	60.70	59.08
NIFTY (High)	100.00	97.16	95.19	96.57	93.41	86.96	90.85	89.60	85.78	87.77	94.72	92.51

Source: National Stock Exchange of India Ltd.

8. Registrar and Transfer Agents:

M/s MCS Limited is the Registrar & Share Transfer Agent of the Company. The Shareholders may contact M/s MCS Ltd. for matters related to Share Transfers etc. at the following address:

MCS Limited, F-65, Okhla Industrial Area, Phase I, New Delhi - 110 020.

Phone No (s): 011-41406149-52, Fax No: 011-41709881, E- Mail: admin@mcsdel.com.

9. Share Transfer System:

The matters related to Share Transfer and transmission etc. are attended by the delegated authorities on fortnightly basis. Share transfers are registered and returned within 30 days from the date of receipt, if the documents are in order in all respects. The total number of shares transferred during the financial year ended the 31st March, 2012 were 8,110 shares. As per the requirement of clause 47(c) of the Listing Agreement with the Stock Exchanges, the Company has obtained half-yearly certificates from Practicing Company Secretary for due compliance of share transfer formalities.

10. Distribution of Shareholding as on the 31st March, 2012.

No of Equity shares held	No. of Shareholders	% of Shareholders	No. of Shares	% of Shareholding
1-500	16,110	87.31	24,21,443	5.83
501-1000	1,127	6.11	9,70,114	2.34
1001-10000	1,072	5.81	30,78,874	7.42
10001 and above	126	0.68	3,50,08,785	84.34
Shares in Transit	16	0.09	28,784	0.07
Total	18,451	100.00	4,15,08,000	100.00

Shareholding Pattern as on the 31st March, 2012

		Category	No. of Shares held	Percentage of Shareholding
A.	Prom	oters & Promoter Group	3,11,09,829	74.95
B.	Publi	c Shareholding		
	I.	Banks	300	0.00
	II.	Financial Institutions and Insurance Companies, Mutual Funds & UTI	20,409	0.05
	III.	Foreign Institutional Investors	5,800	0.01
	IV.	NRIs	56,453	0.14
	V.	Bodies Corporate	18,93,871	4.56
	VI.	Individuals	84,21,338	20.29
		Total	4,15,08,000	100.00



11. Dematerialisation of Shares and Liquidity:

A. Equity Shares as on 31.03.2012

S. No.	Description	No. of Share holders	No. of Shares	% of Equity
1.	Central Depository Services India Limited (CDSL)	3,381	2,37,06,221	57.11
2.	National Securities Depository Limited (NSDL)	8,441	1,69,61,569	40.87
3.	Physical	6,629	8,40,210	2.02
	Total	18,451	4,15,08,000	100.00

The ISIN number for Equity Shares of the Company in NSDL and CDSL is **INE882A01013.** 4,06,67,790 equity shares were dematerialized till 31st March, 2012 which is 97.98% of the total paid-up equity share capital of the Company. Trading in Shares of the Company is permitted in dematerialized form only.

B. Cumulative Redeemable Preference Shares (CRPS)

The ISIN numbers for 18,85,400 8% Cumulative Redeemable Preference Shares of ₹ 100/- each of the Company in NSDL and CDSL is as follows:-

INE882A04017

INE882A04025

INE882A04033

INE882A04041

The Company has also issued 12,00,000 3% Cumulative Redeemable Preference Shares of ₹ 100/- each, to the persons falling under promoters and promoters group in physical form.

12. Outstanding GDRs/ADRs/Warrants or any Convertible instruments, conversion date and likely impact on equity:

The Company has not issued any GDRs/ADRs/Warrants or any convertible instruments.

13. Plant Locations:

- Maral Sarovar, V. & P.O. Khalbujurg, Tehsil Kasrawad, Distt. Khargone-451660, Madhya Pradesh.
- A-11, Hosiery Complex, Phase-II (Extension), Noida–201 305 (U.P.)

14. Address for Correspondence:

Investor correspondence should be addressed to:

1. Registrar & Share Transfer Agent

MCS Limited

F-65, Okhla Industrial Area, Phase I,

New Delhi - 110 020

Phone No (s): 011-41406149-52, Fax No: 011-41709881

E -Mail: admin@mcsdel.com

2. Company Secretary

Maral Overseas Limited

Bhilwara Towers, A-12, Sector 1,

Noida- 201301(U.P.)

Phone No: 0120 -4390300, Fax No.: 0120-4277841, 4277842

E-mail: maral.investor@lnjbhilwara.com

Shekhar Agarwal Managing Director DIN-00066113

Information pursuant to Clause 5A of the Listing Agreement

The Company sent reminders to the shareholders informing about unclaimed Share Certificates lying with the Company in respect of 49 folios comprising of 5,700 shares. In response thereto, the Company received claims in respect of 600 shares from 6 shareholders. As required by clause 5A of the Listing Agreement the Company has transferred and dematerialised 5,100 shares to the "Maral Overseas Limited – Unclaimed Suspense Account".

AUDITORS' REPORT

To the Members of Maral Overseas Limited

We have audited the attached Balance Sheet of Maral Overseas Limited as at 31st March, 2012, the Statement of Profit and Loss and the Cash Flow Statement for the year ended on that date annexed thereto which are the amended version of the balance sheet, the statement of profit and loss and the cash flow statement approved by the Board of Directors of the Company earlier on 3rd May, 2012 and covered by our audit report dated 3rd May, 2012. Reference is invited to Note 1 in the amended financial statements which explain the revision. These amended financial statements which have been approved by the Board of Directors on 29th October, 2012 are the responsibility of the Company's management. Our responsibility is to express an opinion on these financial statements based on our audit.

We conducted our audit in accordance with auditing standards generally accepted in India. Those Standards require that we plan and perform the audit to obtain reasonable assurance about whether the financial statements are free of material misstatement. An audit includes examining, on a test basis, evidence supporting the amounts and disclosures in the financial statements. An audit also includes assessing the accounting principles used and significant estimates made by management, as well as evaluating the overall financial statement presentation. We believe that our audit provides a reasonable basis for our opinion.

This audit report is the amended version of our earlier audit report dated 3rd May, 2012 which stands superceded.

Without qualifying our report, we draw attention to Note 1 to the amended financial statements, relating to appropriations / adjustments relating to recognition of provision for proposed dividend.

In accordance with Standard on Auditing 560 (Revised) "Subsequent Events", our audit procedures relating to subsequent events for the matter stated in the paragraph above is performed until 29th October, 2012 and for all other subsequent events were carried out until 3rd May, 2012.

As required by the Companies (Auditors' Report) Order, 2003 ("the Order"), issued by the Central Government of India in terms of sub-section (4A) of section 227 of the Companies Act, 1956 and on the basis of such checks as we considered appropriate and according to the information and explanations given to us, we give in the Annexure 'A' a statement on the matters specified in paragraph 4 and 5 of the Order.

Further to our comments in the Annexure referred to above, we report that:

- We have obtained all the information and explanations, which to the a) best of our knowledge and belief were necessary for the purposes of
- In our opinion, proper books of account as required by law, have been kept by the Company so far as appears from our examination of those books:
- The Balance Sheet, Statement of Profit and Loss and Cash Flow Statement dealt with by this report are in agreement with the books of
- In our opinion, the Balance Sheet, Statement of Profit and Loss and Cash Flow Statement, dealt with by this report, comply with the Accounting Standards referred to in sub-section (3C) of Section 211 of the Companies Act, 1956.
- On the basis of written representations received from the directors, as on 31st March, 2012 and taken on record by the Board of Directors, we report that none of the directors is disqualified as on 31st March, 2012 from being appointed as a director in terms of clause (g) of subsection (1) of Section 274 of the Companies Act, 1956.
- Without qualifying our opinion, we draw attention to: Note 2.2.1 to these financial statements wherein the Company has given effect to the financial restructuring package approved by the Corporate Debt Restructuring Cell ('CDR') and the various lenders. In view of the status of CDR scheme as explained therein, the Management is confident of being able to continue and operate the business as a going concern and accordingly, these financial statements have been prepared on a going concern basis.

The Company, has considered certain plant & machinery as continuous process and charged depreciation accordingly. This being a technical matter, we cannot form an independent opinion on such classification of assets and are therefore unable to comment thereon. (Refer note 2.7.6 to these financial statements).

Subject to matter stated in paragraph (g) above, in our opinion and to the best of our information and according to the explanations given to us, the said accounts read with the accounting policies and notes thereon, give the information required by the Companies Act, 1956 in the manner so required and give a true and fair view in conformity with the accounting principles generally accepted in India:

- In the case of the Balance Sheet, of the state of affairs of the Company as at 31st March, 2012;
- In the case of the Statement of Profit and Loss, of the loss for the vear ended on that date: and
- In the case of the Cash Flow Statement, of the cash flows for the year ended on that date.

Ashim Agarwal

For Doogar & Associates Chartered Accountants Firm Registration No. 000561N For Ashim & Associates Chartered Accountants Firm Registration No.006064N

Mukesh Goyal

Membership No.081810

Partner Partner Membership No.084968

Place: Noida (U.P.)

Date: 3rd May, 2012 except as to impact of Note 1 to the amended financial statements which is as of 29th October, 2012.

ANNEXURE 'A' TO AUDITORS' REPORT

(Referred to in the Auditors' Report of even date to the members of Maral Overseas Ltd. for the year ended 31st March, 2012)

- The Company has maintained proper records showing full particulars, including quantitative details and situation of fixed assets.
 - (b) All fixed assets have not been physically verified by the management during the year but there is a regular programme of verification which, in our opinion, is reasonable having regard to the size of the Company and the nature of its assets. The discrepancies noticed on verification were not material and have been properly dealt with in the books of accounts.
 - Fixed assets disposed off during the year were not substantial and therefore do not affect the going concern assumption.
- The inventory, except material lying with third parties, has been physically verified by the management during the year. In our opinion, the frequency of such verification is reasonable.
 - The procedures for physical verification of inventory followed by the management are, in our opinion, reasonable and adequate in relation to the size of the Company and nature of its business.
 - In our opinion, the Company is maintaining proper records of inventory. The discrepancies noticed on physical verification of inventory as compared to book records were not material and have been properly dealt with in the books of accounts.
- According to the information and explanations given to us, the Company has not granted any loans, secured or unsecured to companies, firms or other parties covered in the register maintained under section 301 of the Companies Act, 1956. Accordingly, the provisions of clause 4(iii) (a) to (d) of the Order are not applicable to the Company and hence not commented upon.
 - According to information and explanations given to us, the Company has not taken any loans, secured or unsecured, from companies, firms or other parties covered in the register maintained under section 301 of the Companies Act, 1956. Accordingly, the provisions of clause 4(iii) (e) to (g) of the Order are not applicable to the Company and hence not commented upon.

- 4. In our opinion and according to the information and explanations given to us, there is an adequate internal control system commensurate with the size of the Company and the nature of its business, for the purchase of inventory and fixed assets and for the sale of goods and services. During the course of our audit, we have not observed any major weakness or continuing failure to correct any major weakness in the internal control system of the Company in respect of these areas.
- 5. (a) Based upon the audit procedures applied by us and according to the information and explanations provided by the management, we are of the opinion that the particulars of contracts or arrangements referred to in section 301 of the Companies Act, 1956 that need to be entered into the register maintained under section 301 have been so entered.
 - (b) In our opinion and according to the information and explanations given to us, the transactions made in pursuance of such contracts or arrangements and exceeding the value of Rupees five lakhs have been entered into during the financial year at prices which are reasonable having regard to the prevailing market prices at the relevant time, where such market prices are available. In respect of transactions where comparable prices are not available and due to the specific nature of the items involved, we are unable to comment whether the transactions are made at prevailing market prices at the relevant time.
- 6. The Company has not accepted any deposits from the public.
- 7. In our opinion, the Company has an internal audit system commensurate with the size & nature of its business.
- 8. We have broadly reviewed the records, including the books of account maintained by the Company pursuant to the rules prescribed by the Central Government for the maintenance of cost records under clause (d) of sub-section (1) of section 209 of the Companies Act, 1956 in respect of Company's products and are of the opinion that prima facie the prescribed accounts and records have been made and maintained.
- 9. (a) According to the records of the Company, undisputed statutory dues including provident fund, investor education and protection fund, employees' state insurance, income tax, sales tax, wealth tax, service tax, custom duty, excise duty, cess and other material statutory dues have been regularly deposited during the year with the appropriate authorities, though there has been a minor delay in a few cases.
 - (b) According to the information and explanations given to us, no undisputed amounts payable in respect of provident fund, investor education and protection fund, employees' state insurance, income-tax, wealth-tax, service tax, sales-tax, customs duty, excise duty, cess and other material statutory dues were outstanding, at the year end, for a period of more than six months from the date they became payable.
 - (c) According to the information and explanations given to us and the records of the Company examined by us, the particulars of statutory dues of income-tax, sales-tax, wealth-tax, service tax, customs duty, excise duty and cess, which have not been deposited on account of a dispute are referred to in Annexure 'B'.

- 10. The accumulated losses of the Company at the end of the financial year are more than fifty percent of its net worth. The Company has not incurred cash losses in the current financial year and immediately preceding financial year.
- 11. Based on our audit procedures and as per the information and explanations given by the management and in view of the practice followed by the lenders, as explained in note 2.2.1 to these financial statements, we are of the opinion that the Company has not defaulted in repayment of dues to any financial institution or bank.
- 12. According to the information and explanations given to us and based on the documents and records produced before us, the Company has not granted loans and advances on the basis of security by way of pledge of shares, debentures and other securities.
- 13. In our opinion, the Company is not a chit fund or a nidhi/mutual benefit fund/society. Therefore, the provisions of clause 4(xiii) of the Companies (Auditor's Report) Order, 2003 (as amended) are not applicable to the Company.
- 14. In our opinion, the Company is not dealing in or trading in shares, securities, debentures and other investments. Accordingly, the provisions of clause 4(xiv) of the Companies (Auditor's Report) Order, 2003 (as amended) are not applicable to the Company.
- 15. According to the information and explanations given to us, the Company has not given any guarantee for loans taken by others from bank or financial institutions.
- 16. The Company did not raise any term loans during the year.
- 17. According to the information and explanations given to us and on an overall examination of the balance sheet of the Company, we report that funds raised on short term basis have been used for long term investments to the extent of ₹ 2,199 lakhs, being the gap between current liabilities and current assets.
- 18. The Company has not made any preferential allotment of shares to parties and companies covered in the register maintained under section 301 of the Companies Act 1956.
- 19. The Company has not issued any debentures.
- The Company has not raised any money by way of public issue, during the year.
- 21. Based on the audit procedures performed and as per the information and explanations given by the management, no fraud on or by the Company has been noticed or reported during the year.

For Doogar & Associates
Chartered Accountants
Firm Registration No. 000561N
For Ashim & Associates
Chartered Accountants
Firm Registration No.006064N

Mukesh GoyalAshim AgarwalPartnerPartner

Membership No.081810 Membership No.084968

Place: Noida (U.P.)

Date: 3rd May, 2012 except as to impact of Note 1 to the amended financial statements which is as of 29th October, 2012.

ANNEXURE 'B' TO AUDITORS' REPORT

Referred to in Paragraph 9 (c) of Annexure 'A' a statement on the matters specified in the Companies (Auditors' Report) Order, 2003 of Maral Overseas Limited for the year ended 31st March, 2012

Name of the Statute	Nature of Dues	Amount ₹ in lacs	Forum where the dispute is pending
Income Tax Act	Regular income tax demand	27.64	CIT (Appeals)
Madhya Pradesh Parvesh Kar Adhiniyam	Entry Tax	53.60	M.P. Commercial Tax Appellate Board
Central Excise Act	Duty on scrap sale	152.57	CESTAT
	Duty rate on debonded goods	88.69	CESTAT
	Duty on shortage of cotton	5.47	CESTAT
	Denial of cenvat credit	49.90	Commissioner (Appeals)
	Duty demand	85.41	CESTAT (To be filed)
Sales Tax	Regular demand	0.65	Additional Commissioner (Appeals)

BALANCE SHEET AS AT 31ST MARCH, 2012

	Not	es As at 31.03.2012	As at 31.03.2011
quity and Liabilities			
hareholders' Funds			
Share Capital	2.1.	1 7,236.20	7,236.20
Reserves and Surplus	2.1.	2 (3,666.86)	(3,296.25)
	Sub Total 'A'	3,569.34	3,939.95
Ion-Current Liabilities			
Long Term Borrowings	2.2.	1 14,880.2 6	17,914.75
Deferred Tax Liabilities (Net)	2.2.	2 -	-
Other Long Term Liabilities	2.2.	3 87.86	243.16
Long Term Provisions	2.2.	4 109.5 8	120.04
	Sub Total 'B'	15,077.70	18,277.95
Current Liabilities	•		•••••
Short Term Borrowings	2.3.	1 6,666.54	8,282.29
Trade Payables	2.3.	2 3,216.66	6,634.11
Other Current Liabilities	2.3.	3 4,610.85	3,957.84
Short Term Provisions	2.2.	4 282.37	301.25
	Sub Total 'C'	14,776.42	19,175.49
	Total (A + B + C)	33,423.46	41,393.39
	10141 (711210)	33,123110	4 1,333.33
ssets			41,393.39
ssets Ion Current Assets			41,333.33
·······•			
lon Current Assets	2.4.		
lon Current Assets Fixed Assets		1 19,673.54	21,214.27
lon Current Assets Fixed Assets Tangible Assets	2.4.	1 19,673.54	21,214.27 8.94
lon Current Assets Fixed Assets Tangible Assets Intangible Assets	2.4.	1 19,673.54 2 49.47 110.65	21,214.27 7 8.94 6 92.04
lon Current Assets Fixed Assets Tangible Assets Intangible Assets Capital Work-in-Progress	2.4. 2.4.	1 19,673.54 2 49.47 110.65	21,214.27 8.94 92.04 120.28
Ion Current Assets Fixed Assets Tangible Assets Intangible Assets Capital Work-in-Progress Fixed Assets of Discontinuing Operations and Held for Sale	2.4. 2.4. 2.4.	1 19,673.54 2 49.47 110.65 3 4 871.87	21,214.27 8.94 92.04 120.28 659.86
Fixed Assets Tangible Assets Intangible Assets Capital Work-in-Progress Fixed Assets of Discontinuing Operations and Held for Sale Long-Term Loans and Advances Other Non-Current Assets	2.4. 2.4. 2.4. 2.4.	1 19,673.54 2 49.47 110.65 3 4 871.87	21,214.27 8.94 92.04 120.28 659.86 95.75
Fixed Assets Fixed Assets Tangible Assets Intangible Assets Capital Work-in-Progress Fixed Assets of Discontinuing Operations and Held for Sale Long-Term Loans and Advances	2.4. 2.4. 2.4. 2.4. 2.4. 2.4.	1 19,673.54 2 49.47 110.65 3 4 871.87 5 140.40	21,214.27 8.94 92.04 120.28 659.86 95.75
Fixed Assets Fixed Assets Tangible Assets Intangible Assets Capital Work-in-Progress Fixed Assets of Discontinuing Operations and Held for Sale Long-Term Loans and Advances Other Non-Current Assets	2.4. 2.4. 2.4. 2.4. 2.4. 2.4.	1 19,673.54 2 49.47 110.65 3 4 871.87 5 140.40 20,845.93	21,214.27 8.92 92.04 120.28 659.86 95.75 22,191.14
Fixed Assets Tangible Assets Intangible Assets Intangible Assets Capital Work-in-Progress Fixed Assets of Discontinuing Operations and Held for Sale Long-Term Loans and Advances Other Non-Current Assets	2.4. 2.4. 2.4. 2.4. 2.4. Sub Total 'A'	1 19,673.54 2 49.47 110.65 3 4 871.87 5 140.40 20,845.93	21,214.27 8.94 92.04 120.28 659.86 95.75 22,191.14
Fixed Assets Tangible Assets Intangible Assets Capital Work-in-Progress Fixed Assets of Discontinuing Operations and Held for Sale Long-Term Loans and Advances Other Non-Current Assets Current Assets Current Investments	2.4. 2.4. 2.4. 2.4. 2.4. Sub Total 'A'	1 19,673.54 2 49.47 110.65 3 4 871.87 5 140.40 20,845.93 1 12.77 2 6,576.84	21,214.27 8.94 92.04 120.28 659.86 95.75 22,191.14 3.02 10,804.18
Fixed Assets Fixed Assets Tangible Assets Intangible Assets Capital Work-in-Progress Fixed Assets of Discontinuing Operations and Held for Sale Long-Term Loans and Advances Other Non-Current Assets Current Assets Current Investments Inventories	2.4. 2.4. 2.4. 2.4. 2.4. Sub Total 'A' 2.5.	1 19,673.54 2 49.47 110.65 3 4 871.87 5 140.40 20,845.93 1 12.77 2 6,576.84 3 3,782.69	21,214.27 8.94 92.04 120.28 659.86 95.75 22,191.14 7 3.02 10,804.18 5,659.50
Fixed Assets Fixed Assets Tangible Assets Intangible Assets Capital Work-in-Progress Fixed Assets of Discontinuing Operations and Held for Sale Long-Term Loans and Advances Other Non-Current Assets Current Assets Current Investments Inventories Trade Receivables	2.4. 2.4. 2.4. 2.4. 2.4. 2.4. 2.5. 2.5.	1 19,673.54 2 49.47 110.65 3 4 871.87 5 140.40 20,845.93 1 12.77 2 6,576.84 3 3,782.69 4 544.15	21,214.27 8.94 92.04 120.28 659.86 95.75 22,191.14 3.02 10,804.18 5,659.50 251.95
Fixed Assets Fixed Assets Tangible Assets Intangible Assets Capital Work-in-Progress Fixed Assets of Discontinuing Operations and Held for Sale Long-Term Loans and Advances Other Non-Current Assets Current Assets Current Investments Inventories Trade Receivables Cash and Bank Balances	2.4. 2.4. 2.4. 2.4. 2.4. 2.4. 2.5. 2.5.	1 19,673.54 2 49.47 110.65 3 4 871.87 5 140.40 20,845.93 1 12.77 2 6,576.84 3 3,782.69 4 544.15 4 733.36	21,214.27 8.94 92.04 120.28 659.86 95.75 22,191.14 3.02 10,804.18 5,659.50 251.95 954.42
Fixed Assets Tangible Assets Intangible Assets Capital Work-in-Progress Fixed Assets of Discontinuing Operations and Held for Sale Long-Term Loans and Advances Other Non-Current Assets Current Assets Current Investments Inventories Trade Receivables Cash and Bank Balances Short Term Loans and Advances	2.4. 2.4. 2.4. 2.4. Sub Total 'A' 2.5. 2.5. 2.5. 2.5. 2.5. 2.4.	1 19,673.54 2 49.47 110.65 3 4 871.87 5 140.40 20,845.93 1 12.77 2 6,576.84 3 3,782.69 4 544.15 4 733.36	21,214.27 8.94 120.28 659.86 95.75 22,191.14 3.02 10,804.18 5,659.50 251.95 954.42 1,529.18

The accompanying notes are an integral part of the financial statements.

As per our report of even date

For Doogar & Associates Chartered Accountants Firm Registration No. 000561N

Mukesh Goyal

Partner Membership No. 081810 Place: Noida (U.P.) Date: 29th October, 2012 For Ashim & Associates Chartered Accountants Firm Registration No. 006064N

Ashim Agarwal Partner Membership No. 084968 For and on behalf of the Board of Directors of Maral Overseas Limited

Ravi Jhunjhunwala Chairman DIN: 00060972

P. S. Puri Chief Financial Officer Shekhar Agarwal Managing Director DIN: 00066113

Vikas Prakash Company Secretary



STATEMENT OF PROFIT & LOSS FOR THE YEAR ENDED 31ST MARCH, 2012

		F d	₹/Lac
	Notes	For the year ended	For the year ended
	Notes	31.03.2012	31.03.2011
Continuing Operations	• • • • • • • • • • • • • • • • • • • •	••••••••	
Revenue from Operations	2.6.1		
Sale of Products		50,968.32	49,375.26
Sale of Services		323.21	88.32
Other Operating Revenues	•••••••••••••	2,325.87	1,606.02
	•	53,617.40	51,069.60
Less: Excise Duty		(26.13)	(30.59)
		53,591.27	51,039.01
Other Income	2.6.2	658.82	794.92
Total Revenue		54,250.09	51,833.93
Expenses:			
Cost of Materials Consumed	2.7.1	34,728.40	31,242.99
Purchases of Stock-in-Trade	2.7.2	347.40	1,765.83
Changes in Inventories of Finished Goods, Work-in-Progress and Stock-in-Trade	2.7.3	605.28	(651.37)
Employee Benefits Expense	2.7.4	4,139.32	3,646.69
Finance Costs	2.7.5	2,688.04	2,328.84
Depreciation and Amortization Expense	2.7.6	1,901.90	1,923.91
Impairment Loss on Fixed Assets	•••••••••••••••••	_	402.44
Other Expenses	2.7.7	10,591.75	9,856.59
Total Expenses		55,002.09	50 <i>,</i> 515.92
Profit / (Loss) Before Tax		(752.00)	1,318.01
Tax Expense:		······································	
Current Tax	••••••		_
Deferred Tax		_	_
Profit / (Loss) for the Period from Continuing Operations (A)		(752.00)	1,318.01
Discontinuing Operations			
Profit/(Loss) from Discontinuing Operations	2.8.1	(18.62)	(36.51)
Net Profit on Sale of Fixed Assets of Discontinuing Operations		575.31	5.17
Tax Expense of Discontinuing Operations	••••••	_	
Profit / (Loss) after Tax from Discontinuing Operations (B)	• • • • • • • • • • • • • • • • • • • •	556.69	(31.34)
Profit / (Loss) for the Year (A + B)		(195.31)	1,286.67
Earnings Per Equity Share (par value ₹ 10/- each) :	2.9.1		
Basic		(0.99)	2.60
Diluted		(0.99)	0.80
Summary of significant accounting policies	1.1		

Chief Financial Officer

The accompanying notes are an integral part of the financial statements

As per our report of even date

For and on behalf of the Board of Directors of Maral Overseas Limited

Company Secretary

For Doogar & Associates Chartered Accountants Firm Registration No. 000561N

Chartered Accountants Firm Registration No. 006064N **Ashim Agarwal**

For Ashim & Associates

Partner

Ravi JhunjhunwalaShekhar AgarwalChairmanManaging DirectorDIN: 00060972DIN: 00066113P. S. PuriVikas Prakash

Mukesh Goyal Partner

Membership No. 081810 Place: Noida (U.P.) Date: 29th October, 2012

Membership No. 084968

CASH FLOW STATEMENT FOR THE PERIOD ENDED 31ST MARCH, 2012

		₹/Lac
	For the Year Ended	For the Year Ended
	31.03.2012	31.03.2011
Cash Flow from Operating Activities	•••••••••••••••	••••••
Net Profit / (Loss) before Tax	(195.31)	1,286.67
Adjustments for:		
Depreciation & Amortisation on Continuing Operation	1,901.90	1,923.91
Depreciation & Amortisation on Discontinuing Operation	5.05	7.12
Impairment Loss on Continuing Operation	_	402.44
Dividend Received	(0.75)	(1.21)
Interest Income	(66.13)	(36.94)
Interest Expense	2,478.17	2,215.68
Unrealised Foreign Exchange (Gain) / Loss	21.13	(94.24)
(Profit)/Loss on Sale of Fixed Assets	(461.52)	17.93
Provision for Doubtful Debts and Advances	80.21	11.70
Amortisation of Expenses	3.41	3.41
Operating Profit before Working Capital Changes	3,766.16	5,736.47
Movements in Working Capital:		
Trade Receivables	1,871.48	(2,540.71)
Inventories	4,227.33	(5,051.77)
Loans & Advances and Other Assets	500.37	361.83
Liabilities	(2,780.97)	2,672.44
Provisions	4.59	62.16
Cash From / (Used in) Operating Activities	7,588.96	1,240.42
Direct Taxes Paid (Net of Refunds)	(0.03)	(2.39)
Net Cash From / (Used in) Operating Activities	7,588.93	1,238.03
Cash Flows from Investing Activities		
Purchase of Fixed Assets	(606.12)	(802.41)
Sale of Fixed Assets	612.56	30.53
Advance Against Sale of Fixed Assets	-	150.00
Purchase of Current Investments	(9.75)	······································
Investments in Bank Deposits (having Original Maturity of more than three months)	(373.00)	(1.25)
Interest Received	52.11	31.40
Dividend Received	0.75	1.21
Dividend Paid (including Tax Thereon)	(209.23)	(91.44)
Net Cash from / (Used in) Investing Activities	(532.68)	(681.96)



						₹/Lac
	• • • • • • • • • • • • • • • • • • • •		F	or the Year	[or the Year
				Ended		Ended
	• • • • • • • • • • • • • • • • • • • •		•••••	31.03.2012	• • • • • • • • • • • • • • • • • • • •	31.03.2011
C. Cash Flows from Financing Activities			•	······································		
Proceeds from Increase in Share Capital				-		400.00
Receipts from Term Borrowings				-		683.62
Increase/(Decrease) in Short Term Bank Borrowings	;			(1,615.75)		3,445.20
Repayment of Term Borrowings				(3,013.83)		(2,852.00)
Interest Cost				(2,508.73)		(2,272.12)
Net Cash from / (Used in) Financing Activities				(7,138.31)		(595.30)
Net Increase / (Decrease) in Cash and Cash Equiva	lents			(82.06)		(39.23)
Opening Cash and Cash Equivalents				251.95		291.18
Closing Cash and Cash Equivalents		•••••	•	169.89	•••••••••••••••••••••••••••••••••••••••	251.95
Notes						
Components of Cash and Cash Equivalents	•	•••••	•	•••••••••••••••••••••••••••••••••••••••	•••••••••••••••••••••••••••••••••••••••	••••••
Cash on Hand			•••••	18.99	•••••••••••••••••••••••••••••••••••••••	14.18
Cheques on Hand	•	•••••	•	0.06	•••••••••••••••••••••••••••••••••••••••	15.02
Balances with Banks				•••••••••••••••••••••••••••••••••••••••	•••••••••••••••••••••••••••••••••••••••	
In Current and Cash Credit Accounts	•	•••••		132.30	•••••••••••••••••••••••••••••••••••••••	159.78
In Deposit Accounts, with Original Maturity o				18.53	•••••••••••••••••••••••••••••••••••••••	62.96
Post Office Saving Account	•	•••••	•	0.01	•••••••••••••••••••••••••••••••••••••••	0.01
As per the Balance Sheet				169.89	•••••••••••••••••••••••••••••••••••••••	251.95
2. Cash Flow of Continuing and Discontinuing Operat	tions are:	•••••		• • • • • • • • • • • • • • • • • • • •	• • • • • • • • • • • • • • • • • • • •	• • • • • • • • • • • • • • • • • • • •
	Continuing O	perations	Discontinuing	Operations	Tota	I
	2011-12	2010-11	2011-12	2010-11	2011-12	2010-11
Net Cash from / (Used in) Operating Activities	7,612.29	1,269.18	(23.36)	(31.15)	7,588.93	1,238.03

Summary of significant accounting policies

Net Cash from / (Used in) Investing Activities

Net Cash from / (Used in) Financing Activities

Note 1.1

As per our report of even date

For Doogar & Associates Chartered Accountants Firm Registration No. 000561N

Mukesh Goyal Partner Membership No. 081810

Place: Noida (U.P.) Date: 29th October, 2012 For Ashim & Associates Chartered Accountants Firm Registration No. 006064N

(1073.28)

(7,138.31)

Ashim Agarwal Partner Membership No. 084968 For and on behalf of the Board of Directors of Maral Overseas Limited

(532.68)

(7,138.31)

Ravi Jhunjhunwala Chairman DIN: 00060972

540.60

(837.86)

(595.30)

155.90

P. S. Puri Chief Financial Officer Shekhar Agarwal Managing Director DIN: 00066113

(681.96)

(595.30)

Vikas Prakash Company Secretary

SIGNIFICANT ACCOUNTING POLICIES

1. Basis of Preparation

The financial statements of the Company have been prepared in accordance with generally accepted accounting principles in India (Indian GAAP). The financial statements have been prepared to comply in all material respects with the accounting standards notified under the Companies Accounting Standards (AS) Rules, 2006 (as amended), and the relevant provisions of the Companies Act, 1956. The financial statements have been prepared on an accrual basis and under the historical cost convention.

The accounting policies adopted in the preparation of financial statements are consistent with those of previous year, except for the change in accounting policy explained below.

Background for preparation of amended financial statements

The Board of Directors had adopted the financial statements for the year ended 31st March 2012 in their meeting held on 3rd May 2012 and the statutory auditors' had issued their report dated 3rd May 2012 on those financial statements. The Company subsequently applied for and received approval under section 205A(3) of the Companies Act, 1956 from the Central Government vide their letter dated 25th October, 2012 for withdrawing ₹ 370.61 lacs from the accumulated profits earned in previous years and transferred to the free reserves, for declaring preference dividend for current year on the 8 per cent Cumulative Redeemable Preference Shares as well as to set off current year losses. Accordingly, the Board of Directors of the Company have proposed declaration of dividend on the 8 per cent Cumulative Redeemable Preference Shares allotted to the various banks and financial institutions, pursuant to the Corporate Debt Restructuring ('CDR') Package.

Necessary appropriations / adjustments under the main head 'Reserves and Surplus' have accordingly been recorded. Consequential amendments to the above recognition of provision for proposed dividend relate to short term provisions, disclosure of contingent liabilities not provided for and disclosure on segment reporting. These financial statements represent the amended version of the financial statements adopted by the Board of Directors earlier.

1.1 Summary of Significant Accounting Policies

a. Change in Accounting Policy

Presentation and Disclosure of Financial Statements

During the year ended the 31st March, 2012, the revised Schedule VI notified under the Companies Act 1956, has become applicable to the Company, for preparation and presentation of its financial statements. The adoption of revised Schedule VI does not impact recognition and measurement principles followed for preparation of these financial statements. However, it has significant impact on presentation and disclosures made in the financial statements. The Company has also reclassified the previous year figures in accordance with the requirements applicable in the current year.

b. Use of Estimates

The preparation of financial statements in conformity with generally accepted accounting principles requires management to make estimates and assumptions that affect the reported amounts of assets and liabilities and disclosure of contingent liabilities at the date of the financial statements and the results of operations during the reporting period. Although these estimates are based upon management's best knowledge of current events and actions, actual results could differ from these estimates. Difference between the actual results and estimates are recognized in the period in which the results are known / materialized.

c. Revenue Recognition

- i) Income is accounted for on accrual basis in accordance with Accounting Standard (AS) -9 "Revenue Recognition".
- ii) Sale is recognised on dispatch to customer.
- iii) Insurance and other claims are recognised in accounts on lodgment to the extent these are measurable with reasonable certainty of acceptance. Excess/shortfall is adjusted in the year of receipt.

d. Inventories

Inventories are valued at lower of cost, computed on a weighted average basis and estimated net realisable value, after providing for cost of obsolescence and other anticipated losses, wherever considered necessary. Finished goods and work-in-progress include costs of conversion and other costs in bringing the inventories to their present location and condition.

e. Investments

Long term investments are stated at cost. Provision for diminution in the value of long-term investments is made only if such a decline is other than temporary in the opinion of the management. The current investments are stated at lower of cost or quoted / fair value computed category wise.

f. Fixed & Intangible Assets

- i) Fixed assets are stated at historical cost less provision for impairment losses, if any, depreciation and amortization.
- ii) Borrowing costs eligible for capitalisation incurred, in respect of acquisition / construction of a qualifying asset, till the asset is substantially ready for use are capitalised as part of the cost of that asset.



- iii) Pre-operative, trial run and incidental expenses relating to the projects are carried forward to be capitalised and apportioned to various assets on commissioning of the project.
- iv) Intangible assets are recognised on the basis of recognition criteria as set out in Accounting Standard (AS) -26 "Intangible Assets".

g. Depreciation & Amortisation

Depreciation & Amortisation for the year has been accounted on the following basis:

- i) Plant & machinery, building, furniture & office equipment on straight line method at the rates specified in Schedule XIV to the Companies Act, 1956 (Also refer note no. 2.7.6 of this Schedule-Notes on Accounts).
- ii) Vehicles on written down value method at the rates specified in Schedule XIV to the Companies Act, 1956.
- iii) Leasehold land is amortised over the period of lease.
- iv) Free hold land and live stock are not depreciated.
- v) Assets costing upto ₹ 5,000 are fully depreciated in the year of purchase.
- vi) Software costs are amortised on straight line method, at the rate applicable for Computers specified in Schedule XIV to the Companies Act, 1956, which is a fair representation of the period of time over which the asset is expected to be used.
- vii) In the case of assets where an impairment loss is recognized, the revised carrying amount is depreciated over the remaining estimated useful life.

h. Impairment of Assets

Assets are reviewed for impairment whenever events or changes in circumstances indicate that the carrying amount may not be recoverable. An impairment loss is recognised for the amount by which the asset's carrying amount exceeds its recoverable amount being the higher of the asset's net selling price and its value in use. Value in use is based on the present value of the estimated future cash flows relating to the asset. For the purposes of assessing impairment, assets are grouped at the lowest levels for which there are separately identifiable cash flows (i.e. cash generating units).

Previously recognised impairment losses are reversed where the recoverable amount increases because of a favourable change in the estimates used to determine the recoverable amount since the last impairment was recognised. A reversal of an asset's impairment loss is limited to its carrying amount that would have been determined (net of depreciation or amortization), had no impairment loss been recognised in prior years.

i. Foreign Currency Transactions

Foreign exchange transactions are recorded at the rates of exchange prevailing on the dates of the respective transactions. Exchange differences arising on foreign exchange transactions settled during the period are recognised in the Statement of Profit and Loss of the period.

Monetary assets and liabilities denominated in foreign currencies, which are outstanding as at the year end are translated at exchange rates prevailing on the last working day of the accounting year. The resultant exchange differences are recognized in the Statement of Profit & Loss.

Forward contracts are entered into, to hedge the foreign currency risk of the underlying outstanding at the balance sheet date as well as future transactions in respect of which either firm commitments have been made or which are highly probable forecast transactions. Any profit or loss arising on cancellation or renewal of forward exchange contract is recognized as income or as expense for the period.

In relation to the forward contracts entered into, to hedge the foreign currency risk of the underlying outstanding at the balance sheet date, the exchange difference is calculated and recorded in accordance with AS-11. The exchange difference on such a forward exchange contract is calculated as the difference between the foreign currency amount of the contract translated at the exchange rate at the reporting date or the settlement date where the transaction is settled during the reporting period, and the corresponding foreign currency amount translated at the later of the date of inception of the forward exchange contract and the last reporting date. Such exchange differences are recognised in the Statement of Profit and Loss in the reporting period in which the exchange rates change.

Derivative financial instruments not covered by AS-11, relating to a firm commitment or a highly probable forecast transaction, which qualify for hedge accounting and where Company has met all the conditions of AS-30, are fair valued at balance sheet date and resultant exchange gain / loss accounted for in the balance sheet as per provisions of AS-30. This gain / loss would be recorded in Statement of Profit and Loss when the underlying transactions affect earnings. Other derivative instruments that relate to a firm commitment or a highly probable forecast transaction and that do not qualify for hedge accounting are recorded at fair value at the reporting date and the resultant exchange gain / loss credited / debited to Statement of Profit and Loss for the period.

j. Government Grants

Government grants, where reasonable certainty exists that the ultimate collection will be made, are recognized as follows:

- i) Grants of the nature of promoter's contribution are credited to Capital Reserve.
- ii) Grants related to specific depreciable fixed assets are deducted from gross values of the related fixed assets in arriving at their book value.
- iii) Grants related to revenue are recognised on a systematic basis in the Statement of Profit and Loss, either as income or deducted from related expenses, over the periods necessary to match them with their related costs.

k. Miscellaneous Expenditure

Share issue expenses are amortised over a period of five years or earlier on annual appraisal.

I. Employee Benefits

The Company's employee benefits primarily cover provident fund, superannuation, gratuity and compensated absences.

Provident fund and Superannuation fund are defined contribution schemes and the Company has no further obligation beyond the contributions made to the fund. Contributions are charged to Statement of Profit and Loss in the year in which they accrue.

Gratuity liability is a defined benefit obligation and is recorded based on actuarial valuation made at the end of the year. The gratuity liability and net periodic gratuity cost is actuarially determined after considering discount rates, expected long term return on plan assets and increase in compensation levels. All actuarial gains and losses are immediately recorded to the profit and loss account and are not deferred.

The undiscounted amount of short-term employee benefits expected to be paid in exchange for the services rendered by employees is recognised during the period when the employee renders the service. Accumulating compensated absences are provided for based on actuarial valuation.

m. Tax on Income

- i) Current corporate tax is provided on the results for the year after considering applicable tax rates and laws.
- ii) Deferred tax is provided on timing differences between tax and accounting treatments that originate in one period and are expected to be reversed or settled in subsequent periods. Deferred tax assets and liabilities are measured using the enacted / substantively enacted tax rates and laws for continuing operations.

Deferred tax assets in the event of unabsorbed depreciation and carry forward losses under tax laws, that exceed the deferred tax liability are recognized only where there is virtual certainty of realization.

Deferred tax assets on other accounts are recognized only to the extent there is reasonable certainty of realization.

The carrying amount of deferred tax assets is reviewed at each balance sheet date to reassess realization.

n. Provisions and Contingent Liabilities

Provisions are recognized for present obligations, of uncertain timing or amount, arising as a result of a past event where a reliable estimate can be made and it is probable that an outflow of resources embodying economic benefits will be required to settle the obligation. Where it is not probable that an outflow of resources embodying economic benefits will be required or the amount cannot be estimated reliably, the obligation is disclosed as a contingent liability unless the possibility of outflow of resources embodying economic benefits is remote.

Possible obligations, whose existence will only be confirmed by the occurrence or non-occurrence of one or more uncertain future events, are also disclosed as contingent liabilities unless the possibility of outflow of resources embodying economic benefits is remote.

o. Earnings Per Share

Basic earnings per share is computed by dividing the net profit after tax for the period attributable to equity shareholders (after deducting preference dividends and attributable taxes) by the weighted average number of equity shares outstanding during the period. The weighted average number of equity shares outstanding during the period is adjusted for events such as bonus issue, bonus element in a rights issue, share split and reverse share split (consolidation of shares) that have changed the number of equity shares outstanding without a corresponding change in resources.

For the purpose of calculating diluted earnings per share, the net profit or loss for the period attributable to equity shareholders and the weighted average number of shares outstanding during the period are adjusted for the effects of all dilutive potential equity shares.

p. Cash and Cash Equivalents

Cash and cash equivalents comprise cash and cash on deposit with banks and corporations. The Company considers all highly liquid investments with a remaining maturity at the date of purchase of three months or less and that are readily convertible to known amounts of cash to be cash equivalents.



NOTES TO THE FINANCIAL STATEMENTS

2. Notes to the Financial Statements

2.1.1 Share Ca _l	ital				₹ / Lac
				As at 31.03.2012	As at 31.03.2011
Authorised					
4,40,00,000	(Previous year 4,40,00,000) Equity Shares of ₹ 10/- e	ach		4,400.00	4,400.00
31,00,000	(Previous year 31,00,000) Cumulative Redeemable F	Preference Shares of ₹	100/- each	3,100.00	3,100.00
				7,500.00	7,500.00
Issued, Subscr	bed & Fully Paid-up				
4,15,08,000	(Previous year 4,15,08,000) Equity Shares of ₹ 10/- e	ach		4,150.80	4,150.80
18,85,400	(Previous Year - 18,85,400) 8 per cent Cumulative Ro ('8% CRPS') of ₹ 100/- each			1,885.40	1,885.40
12,00,000	(Previous Year - 12,00,000) 3 per cent Cumulative Ro ('3% CRPS') of ₹ 100/- each	edeemable Preference	Shares	1,200.00	1,200.00
	(3 % CR(3) 61 C 100/ Cuch				
••••••	(3) (3) (10) (20)	•••••	•••••	7,236.20	7,236.20
a) Reconc	liation of the shares outstanding at the beginning and a	at the end of the report	ting period	7,236.20	7,236.20
a) Reconc			•••••••••••	•••••••••••	
a) Reconc		at the end of the report 2011-1 No. of Shares	•••••••••••	7,236.20 2010 No. of Shares	
a) Reconc	liation of the shares outstanding at the beginning and a	2011-1	12	2010	-11
Equity	liation of the shares outstanding at the beginning and a	2011-1	12	2010	-11
Equity At the	liation of the shares outstanding at the beginning and a Shares Deginning of the period during the period	2011-1 No. of Shares 41,508,000	12 ₹ / Lac	2010 No. of Shares	-11 ₹ / Lac
Equity At the	liation of the shares outstanding at the beginning and a Shares Deginning of the period	2011-1 No. of Shares 41,508,000	12 ₹ / Lac	2010 No. of Shares	-11 ₹ / Lac
Equity At the Issued Bough	liation of the shares outstanding at the beginning and a Shares Deginning of the period during the period	2011-1 No. of Shares 41,508,000	12 ₹ / Lac	2010 No. of Shares	-11 ₹ / Lac
Equity At the Issued Bough Outsta	liation of the shares outstanding at the beginning and a Shares Deginning of the period during the period back during the period	2011-1 No. of Shares 41,508,000	12 ₹ / Lac 4,150.80	2010 No. of Shares 41,508,000	-11 ₹ / Lac 4,150.80 -
Equity At the Issued Bough Outsta	liation of the shares outstanding at the beginning and a Shares Deginning of the period during the period back during the period haing at the end of the period	2011-1 No. of Shares 41,508,000	12 ₹ / Lac 4,150.80	2010 No. of Shares 41,508,000	-11 ₹ / Lac 4,150.80 -
Equity At the Issued Bough Outsta 8 per c	liation of the shares outstanding at the beginning and a Shares Deginning of the period during the period Dack during the period Dack during the period Dack during the period Dack during the end of the period Dent Cumulative Redeemable Preference Shares	2011-1 No. of Shares 41,508,000	12 ₹ / Lac 4,150.80 — — 4,150.80	2010 No. of Shares 41,508,000 41,508,000	-11 ₹ / Lac 4,150.80 - 4,150.80
Equity At the Issued Bough Outsta 8 per c At the Issued	liation of the shares outstanding at the beginning and a Shares Deginning of the period during the period back during the period nding at the end of the period ent Cumulative Redeemable Preference Shares Deginning of the period	2011-1 No. of Shares 41,508,000	12 ₹ / Lac 4,150.80 — — 4,150.80	2010 No. of Shares 41,508,000 41,508,000	-11 ₹ / Lac 4,150.80 - 4,150.80

b) Terms / rights attached to Equity Shares

At the beginning of the period

Bought back during the period

Outstanding at the end of the period

Issued during the period

3 per cent Cumulative Redeemable Preference Shares

Company has only one class of equity shares having a par value of ₹10/-. Each holder of equity shares is entitled to one vote per share. The Company declares and pays dividends in Indian rupees. The dividend proposed by the Board of Directors is subject to the approval of the shareholders in the ensuing Annual General Meeting. The holder of equity shares is entitled to receive dividend only after distribution of dividend to the holders of preference shares.

1,200,000

1,200,000

1,200

1,200.00

800,000

400,000

1,200,000

00.008

400.00

1,200.00

In the event of liquidation of the Company, the holders of equity shares will be entitled to receive remaining assets of the Company, after distribution of all preferential amounts. The distribution will be in proportion to the number of equity shares held by the shareholders.

c) Terms / rights attached to Preference Shares

Company has only one class of Cumulative Redeemable Preference Shares (CRPS) having a par value of ₹100/-. There are two series of CRPS, carrying differential dividend coupon rates.

First series of preference shares carrying a dividend coupon rate of 8%, allotted to the various banks and financial institutions, pursuant to the Corporate Debt Restructuring ('CDR') Package, are redeemable in four equal annual installments from 2016 to 2019. Second series of preference shares carrying a dividend coupon rate of 3%, allotted to promoters, against infusion of funds by them, pursuant to the Corporate Debt Restructuring ('CDR') Package, are redeemable on 31st March, 2019. The Company declares and pays dividends in Indian rupees. The dividend proposed by the Board of Directors is subject to the approval of the shareholders in the ensuing Annual General Meeting.

Each holder of preference shares is entitled to one vote per share only on resolutions placed before the Company which directly affect the rights attached to preference shares.

The holders of preference shares are entitled to a preferential right of repayment of capital on winding up vis-à-vis the holders of equity shares. The distribution will be in proportion to the number of shares held by the shareholders.

d) Details of shareholders holding more than 5% shares in the Company

••••••	As at 31.0	As at 31.03.2012		3.2011
	No. of Shares Held	% holding	No. of Shares Held	% holding
Equity shares of ₹ 10/- each fully paid	•••••	•		•
Agarwal Trademart Private Limited	19,760,000	47.61	19,760,000	47.61
Essay Marketing Company Limited	3,356,700	8.09	3,356,700	8.09
8 per cent CRPS of ₹ 100/- each fully paid				
IDBI Bank Limited	94,600	5.02	94,600	5.02
Indusind Bank Limited	130,900	6.94	130,900	6.94
J & K Bank Limited	143,000	7.58	143,000	7.58
Yes Bank Limited	144,100	7.64	144,100	7.64
State Bank of Hyderabad	103,400	5.48	103,400	5.48
Export-Import Bank of India	328,900	17.44	328,900	17.44
Central Bank of India	425,700	22.58	425,700	22.58
Axis Bank Limited	337,700	17.91	337,700	17.91
State Bank of India	108,900	5.78	108,900	5.78
3 per cent CRPS of ₹ 100/- each fully paid				
Apeksha Vyapaar Private Limited	475,000	39.58	475,000	39.58
Ultramarine Impex Private Limited.	200,000	16.67	200,000	16.67
Sita Nirman Private Limited	200,000	16.67	200,000	16.67
Pawanputra Trading Private Limited	200,000	16.67	200,000	16.67
Shri Shantanu Agarwal	125,000	10.41	125,000	10.41

The aforesaid disclosure is based upon percentages computed separately for each class & series of shares outstanding, as at the balance sheet date. As per records of the Company, including its register of shareholders / members and other declarations received from shareholders regarding beneficial interest, the above shareholding represents both legal and beneficial ownerships of shares.

- e) The Company has not allotted any fully paid-up shares pursuant to contract(s) without payment being received in cash nor has allotted any fully paid-up shares by way of bonus shares nor has bought back any class of shares during the period of five years immediately preceding the balance sheet date.
- f) The CDR package grants a right to the various banks and financial institutions to convert 20% of their debt outstanding beyond seven years from the date of CDR Letter i.e March 26, 2009 into equity shares, as per SEBI guidelines / loan covenants, whichever is applicable.



₹ / Lac

2.1.2 Reserves and Surplus

				V / Lac
			As at	As at
Carital Decome	•••••	••••••	31.03.2012	31.03.2011
Capital Reserve Balance as per the last Financial Statements		•••••••••••••••••••••••••••••••••••••••	123.47	123.47
			123.47	123.47
Add: Additions during the Period	•••••	••••••••	123.47	123.47
Closing Balance	•••••	••••••••	123.47	123.47
Capital Redemption Reserve Balance as per the last Financial Statements		······································	2 000 00	2 000 00
Add: Additions during the Period		•••••••••••••••••••••••••••••••••••••••	2,000.00	2,000.00
••••••••••••	•••••	• • • • • • • • • • • • • • • • • • • •	2 000 00	2 000 00
Closing Balance Securities Premium Account	•••••	••••••••	2,000.00	2,000.00
		······································	2 500 07	2 500 07
Balance as per the last Financial Statements		······································	2,590.07	2,590.07
Add: Additions during the Period	•••••	••••••••••	2 500 07	2 500 07
Closing Balance	•••••	•••••••	2,590.07	2,590.07
General Reserve		•••••••••••••••••••••••••••••••••••••••	2 206 16	2 206 16
Balance as per the last Financial Statements		······································	3,286.16	3,286.16
Add: Transfer from Statement of Profit and Loss	•••••	••••••	270.61	-
Less: Transfer to Statement of Profit and Loss	•••••	•••••••	370.61	2 206 16
Closing Balance	•••••	••••••	2,915.55	3,286.16
Surplus / (Deficit) in the Statement of Profit and Loss		•••••••••••••••••••••••••••••••••••••••	(11 205 05)	(10.272.20)
Balance as per the last Financial Statements		······································	(11,295.95)	(12,373.39)
Add: Amount Transferred from Statement of Profit and Loss	•••••	••••••	(195.31)	1,286.67
Add: Amount Transferred from General Reserve (refer note 1)	•••••	•••••••	370.61	(11,006,72)
A	•••••	••••••	(11,120.65)	(11,086.72)
Appropriations:		•••••••••••••••••••••••••••••••••••••••	150.03	100.02
Proposed Dividend on Preference Shares		······································	150.83	180.03
Tax on Dividend		•••••••••••••••••••••••••••••••••••••••	24.47	29.20
Amount Transferred to General Reserve	•••••	•••••••	(44.005.05)	(11 205 05)
Closing Balance	•••••	••••••	(11,295.95)	(11,295.95)
	•••••	•••••••	(3,666.86)	(3,296.25)
Information with regard to Dividend is as follows:				
•••••••••••••••••••••••••••••••••••••••	Year En	ded	Year E	nded
	31.03.20		31.03.	
_	Total	Per share	Total	Per share
	₹ / Lac	₹	₹/Lac	₹
Dividends proposed to be distributed to preference shareholders		······		
8% Cumulative Redeemable Preference Shares	150.83	8.00	150.83	8.00
3% Cumulative Redeemable Preference Shares (full year)			24.00	3.00
3% Cumulative Redeemable Preference Shares (proportionate)	_	_	5.20	1.30
Arrears of fixed Cumulative dividends on Preference Shares	36.00		Nil	
	•••••••••••	•••••••••••••••••••••••••••••••••••••••	•••••••••••••••••••••••••••••••••••••••	••••••

	Long Term Borrowings	, 				• • • • • • • • • • • • • • • • • • • •	•••••	· · · · · · · · · · · · · · · · · · ·		•••	₹ / Lac		
						Non-Curre	ent Portio	n	Current Maturities				
					3	As at 1.03.2012		As at .2011	As 31.03.20	at 12 31	As at .03.2011		
	Secured												
	Term Loans												
	From Banks					11,284.02	13,7	20.48	2,158.	04	2,195.18		
	From Financial Ins	stitutions			•	3,017.98	3,4	50.80	432.	82	375.02		
	Others				•••••		•••••••••			······································			
	From Bank - Forex	Derivativ	e Loss Loan	•••••	•••••••	578.26	74	43.47	165.	21	165.21		
						14,880.26	17,9	14.75	2,756.	07	2,735.41		
	Amount disclosed und (note 2.3.3)	ler the hea	ad "Other Cur	rent Liabilities'	,		••••••	••••••	(2,756.0	07) (2	2,735.41)		
	•••••					14,880.26	17,9	14.75		_	_		
)	Term Loans comprise of	of the follo	wing								₹ / Lac		
				As at 31.03.2012				As	at 31.03.2	.2011			
	••••		Non-Curre Portion			Total	Non-C Port		Current Maturitie		Гotal		
	From Banks												
	Project Term Loan	9,403.	-	7.91	11,041.88	11,3	309.98	1,612.	62 1	2,922.60			
	Corporate Term Loans		47.	······	0.84	146.91	······		180.87		335.23		
	Working Capital Term Loans		1,832. 11,284.	• • • • • • • • • • • • • • • • • • • •	0.29	2,253.27 13,442.06	• • • • • • • • • • • • • • • • • • • •	256.14 720.48	401. 2,195.	• • • • • • • • • • • • • • • • • • • •	2,657.83 5,915.66		
	From Financial Institu	tions	11,204.	.02 2,130		13,442.00	13,4		2,193.	10 1	3,913.00		
	Project Term Loan	s	2,969.	.88 384	 1.37	3,354.25	3,3	354.25	326.	5 <i>7</i>	3,680.82		
	Corporate Term Lo	ans	48.	10 48	3.45	96.55		96.55	48.	45	145.00		
	••••		3,017.	98 432	2.82	3,450.80	3,4	450.80	375.	02	3,825.82		
)	Terms of Repayment /	Details of	Security are a	as follows:									
1	From Banks – Project 7		-								₹/lac		
	Lending Institution	Rate of	No. of	Outstanding	• • • • • • • • • • • • • • • • • • • •	•••••	Annual Re	epavment	Schedule		• • • • • • • • • •		
	0	Interest	Quarterly Installments	as at	2012-13	2013-14				2017-18	2018-19		
	Axis Bank	10.25%	25	2,985.31	137.52	198.08	481.32	550.08	756.36	756.36	105.59		
	Central Bank of India	10.25%	25	3,747.64	173.36	260.04	606.76	693.44	953.48	953.48	107.08		
	State Bank of India	10.25%	25	976.55	44.04	44.04	154.14	176.16	242.22	242.22	73.73		
	Canara Bank	9.25%	16	544.00	93.57	110.08	165.12	175.23					
	State Bank of Hyderabad	9.25%	16	830.27	142.94	168.16	252.24	266.93					
	J&K Bank	9.25%	16	46.86	8.98	10.56	15.84	11.48			•		
	J&K Bank	8.25%	7	3.03	1.82	1.21					•••••		
	J&K Bank	8.25%	8	497.16	270.45	226.71					•		
	Indus Ind Bank	8.25%	8	639.84	346.58	293.26	••••••				•••••		
	YES Bank	8.25%	8	771.22	418.67	352.55							



From Banks – Cor	•••••		•••••	• • • • • • • • • • • • • • • • • • • •		•••••	•••••	•••••	•••••	•••••		₹/lac
Lending Institution				Rate o			o. of rterly	Outstand as at		-		Schedule
				interes	31	•	Iments	31.03.20		2012-1	13	2013-14
Central Bank of Ir	ndia	• • • • • • • • • • • •	••••••	11.00°	%	•••••	6	88	.82	64.6	54	24.18
J&K Bank			•••••••••••••••••••••••••••••••••••••••	11.00°	%		8	28	.60	14.3	32	14.28
YES Bank	••••••	•••••	***************************************	11.00°	%		8	17	.23	8.6	52	8.61
State Bank of Indi	ia			11.00°	%		4	8	.97	8.9	97	
State Bank of Hyd	derabad			11.00°	%		1	0	.38	0.3	38	
Axis Bank				11.00°	%		1	1.	.70	1.7	70	
Canara Bank				11.00°	%		1	1.	.21	1.2	21	
								146	.91			
From Banks – Wo	rking Capital	Term Loa	ns									₹/lac
Lending Institutio	n	Rate of	In- No	o. of	Outs	tanding	••••••	Annu	ıal Repayı	ment Sch	edule	• • • • • • • • • • • • • • • • • • • •
Ü		teres		arterly Iments		s at 3.2012	20		2013-14	2014		2015-16
Bank of Baroda	• • • • • • • • • • • • • • • • • • • •	9.25	•••••	16	• • • • •	5.2012 56.45	••••••	78.61	92.48	138	3.72	146.64
State Bank of Indo	 Ore	9.25	······································	16		97.90	· 	68.63	80.74	•	1.11	127.42
State Bank of Pati		9.25	••••••	 14	•••••	259.32	••••••	55.08	64.80	•	7.20	42.24
State Bank of Hyd		9.25	······································	:: 16		42.29	•••••	76.16	89.60		<u></u> 1.40	142.13
State Bank of Bika	•••••		······································	 16	•••••	274.15	••••••	47.28	55.62	•	 3.43	87.82
Canara Bank		9.25	·	 16		255.93	· ·· ·····	44.06	51.84		7.76	82.27
YES Bank		9.25	••••••	16		37.22	•••••••	6.41	7.54	•••••	1.31	11.96
State Bank of Indi	 ia	9.25	······································	10	1	30.01	. .	44.06	51.84		1.10	
•••••	•••••	•••••	•••••	••••••	• • • • • •	253.27	••••••	•••••	• • • • • • • • •	•••••	•••••	•••••
From Financial Ins	ctitutions	••••••	•••••	••••••	• • • • • •	•••••		•••••		••••••	• • • • • • • • • • • • • • • • • • • •	₹/lac
•••••		Rate of	•••••			•••••	••••••		•••••	•••••	•••••	·····
Lending Institution	Lending Institution		No. of Quarterly	Outstand as at	٠,	2042.42	2042.4		• /	Schedule		0.0040.40
••••			Installments			2012-13	2013-1	4 2014-15	2015-16	2016-17	2017-1	8 2018-19 ••••••
EXIM Bank of India	Project	10.25%	25	2,901	1.04	133.57	200.3	6 467.51	534.29	734.65	734.6	5 96.01
IDBI	Project	8.25%	8	453	3.21	250.80	202.4	1			•	
EXIM Bank of India	Corporate	11.00%	8	96	6.55	48.44	48.1	1				
••••••	• • • • • • • • • • • • • • • • • • • •	••••••	•••••	3,450	0.80			••••••				• • • • • • • • • • • • • • • • • • • •
Forex Derivative L	oss Loan											₹/lac
Lending Institutio	n	Rate of	No. of	Out	stanc	ling	• • • • • • • • •	Annua	ıl Repaym	nent Sche	dule	• • • • • • • • • • • • •
-		Interest	Quarterly Installment		as at 03.20		2012-13	2013-1-	4 2014	-15 20	15-16	2016-17

Forex derivative loss loan is secured by way of residual charge on the fixed assets and current assets of the Company.

assets) of the Company, ranking pari-passu and second pari-passu charge on current assets of the Company.

first mortgage and charge created / to be created on all the present and future immovable & movable properties (other than current

Securities Received

- Project Term Loans, Corporate Term Loans, Working Capital Term Loans from both banks & financial institutions, alongwith working capital facilities from banks, are secured by pledge of stipulated promoters' equity shareholding, constituting 36% of the present equity capital, in favour of the lenders on pari-passu basis.
- c) The Company's financial restructuring package was approved under the Corporate Debt Restructuring mechanism (CDR) by the CDR Empowered group vide their letter dated March 26, 2009 ('CDR letter') and subsequent approvals from the various financial institutions and banks received.
 - The CDR scheme included inter-alia reduction of interest rate on loans, rescheduling of loan repayments, conversion of interest payable into funded interest term loan, conversion of certain portion of the working capital into term loan and conversion of part term loan into preference shares. The restructuring package also stipulated conditions to be complied with by the Company and its promoters relating inter-alia to disposal of surplus assets, fresh infusion of additional equity by promoters, arrangement for additional infusion of term loan and working capital from existing lenders and bringing in funds by promoters to bridge shortfall of funding if any. The Company is confident that all the conditions as stipulated will be complied with in agreement with the CDR Monitoring Committee.
- d) The Company has incorporated impact of the CDR scheme in these financial statements, as approved vide the CDR letter dated March 26, 2009 and accepted by the lenders. Impact of the CDR scheme and related accounts as reflected in these financial statements are subject to final adjustments that may arise on settlement of pending issues and reconciliation of accounts with the lenders
- e) Some of the lenders follow the practice to recover suo-motto, payment of both principal as well as interest from the working capital facility advanced by them, where applicable or from the current account under instructions from the Company. It is regarded as accepted practice that the due date for payment shall be the date next following the date when interest is charged. Any delay on part of the lender to recover payment, either in line with past practice or specific instructions given in this regard by the Company, is not attributable to default on part of the Company. Accordingly, there is no continuing default in repayment of the principal loan and interest amounts.

2.2.2 Deferred Tax (Net) ₹ / Lac As at 31.03.2012 As at 31.03.2011 Deferred Tax Liabilities 2,468.30 2,508.81 Deferred Tax Assets

Deferred Tax Assets		
Employee Benefits	69.96	68.46
Unabsorbed Depreciation	2,337.27	2,368.73
Others	61.07	71.62
Net Deferred Tax	_	_

Recognition of deferred tax assets has been restricted to the extent of deferred tax liabilities available. Based on schedule of reversal of timing differences giving rise to deferred tax liabilities, the management believes there is requisite degree of virtual certainty that the deferred tax assets, to the extent recognized, would be realised.

49.76

243.16

87.86

2.2.3 Other Long Term Liabilities ₹ / Lac As at 31.03.2012 As at 31.03.2011 Others Advance Against Sale of Fixed Assets 150.00 Deposits under Staff Scheme for Fixed Assets 24.99 43.40



46.70

207.31

2.2.4	Provisions				₹/Lac				
		Long-Term							
		As at 31.03.2012	As at 31.03.2011	As at 31.03.2012	As at 31.03.2011				
	Provision for Employee Benefits	• •••••••••••	••••••••••	•••••••••	• • • • • • • • • • • • • • • • • •				
	Gratuity (Note 2.9.7)	_		69.99	55.85				
	Superannuation	_		30.61	29.29				
	Compensated Absences	109.58	120.04	5.43	5.80				
	Others	······································		•					
	Proposed Dividend on Preference Shares	_	-	150.83	180.03				
	Provision	······································		······································					
	For Tax on Proposed Dividend	_	-	24.47	29.21				
	For Wealth Tax	_	-	1.04	1.07				
		109.58	120.04	282.37	301.25				
2.3.1	Short Term Borrowings				₹/ Lac				
		•••••	• • • • • • • • • • • • • • • • • • • •	As at	As at				
	Secured		••••••	31.03.2012	31.03.2011				
	Loans Repayable on Demand								
	Working Capital Facilities from Banks	•••••	• • • • • • • • • • • • • • • • • • • •	6,666.54	8,282.29				
		• • • • • • • • • • • • • • • • • • • •		6,666.54	8,282.29				
	Loans repayable on demand, comprise of working capital faci charge, ranking pari-passu, on stocks of raw-material, stock in assets stored in the Company's factory premises, at all plants an of title thereto, local and export usance bills and second pari-p Company (fixed assets), both present and future.	orocess, finished g d / or elsewhere ir	goods, book de ncluding those	bts / receivables in transit covered	and all current by documents				
	Loans repayable on demand from banks, alongwith term loans stipulated promoters' equity shareholding, constituting 36% of basis.								
2.3.2	Trade Payables				₹/Lac				
		• • • • • • • • • • • • • • • • • • • •	• • • • • • • • • • • • • • • • • • • •	As at	As at				
				31.03.2012	31.03.2011				
	Trade Payables			3,216.66	6,634.11				
	•••••	• • • • • • • • • • • • • • • • • • • •	• • • • • • • • • • • • • • • • • • • •	3,216.66	6,634.11				
	The information as required to be disclosed under The Micro, Small and Medium Enterprises Development Act, 2006 ("the Act") has been determined to the extent such parties have been identified by the Company, on the basis of information and records available with them. This information has been relied upon by the Auditors. Disclosure as required under section 22 of the Act, is as under. Disclosure in respect of interest due on delayed payment has been determined only in respect of payments made after the receipt of information, with regard to filing of memorandum, from the respective suppliers. ₹/Lac								
		• • • • • • • • • • • • • • • • • • • •	• • • • • • • • • • • • • • • • • • • •	•••••	\ / LdC				
	S. No. Particulars No.			As at 31.03.2012	As at 31.03.2011				
	(i) Principal Amount Remaining Unpaid as at end of the Yea			46.70	207.31				
	(ii) Interest Due on above			-	-				
	4								

1. Total of (i) & (ii)

				₹/Lac
	S. No.	Particulars	As at 31.03.2012	As at 31.03.2011
	2.	Interest paid on delayed payment of principal, paid along with such interest during the year	_	_
	3.	Interest due on delayed payment of principal, paid without such interest during the year	_	_
	4.	Interest accrued but not due, in respect of delayed payments of principal due as at end of the year	_	_
	5.	Total interest due and payable together with that from prior year(s)	_	_
2.3.3	Othe	r Current Liabilities		₹ / Lac
	•••••		As at 31.03.2012	As at 31.03.2011
	Curr	ent Maturities of Long-Term Borrowings (Note 2.2.1)	2,756.07	2,735.40
	Inter	est Accrued but not due on Borrowings	82.08	116.31
	Inter	est Accrued and due on Borrowings	3.67	-
	Othe	er Payables	-	
	<i>F</i>	Advance from Customers	683.06	246.89
	E	Employee Related Liabilities	415.52	438.97
	9	Statutory dues Payable	135.25	85.22
	٨	Mark-to-Market Loss on Forward Contracts	21.13	-
	(Others	514.07	335.05
	******		4,610.85	3,957.84
0.4.4	-	11 4 7		= / ı

2.4.1 Tangible Assets ₹ / Lac

	La	nd	Buildings	Buildings Plant &	Office	Furniture	Vehicles	Live	Total
	Freehold	Leasehold			Equipment	& Fixtures		Stock	
Gross Block									
At 1 st April, 2010	42.43	36.60	6,593.87	36,353.88	101.32	443.75	190.85	2.66	43,765.36
Additions	-	-	3.58	630.04	3.95	12.34	61.81	1.16	712.88
Disposals	-	-	-	195.64	0.64	0.01	26.76	-	223.05
At 31st March, 2011	42.43	36.60	6,597.45	36,788.28	104.63	456.08	225.90	3.82	44,255.19
Additions	-	-	7.17	471.21	7.46	9.55	47.07	-	542.46
Disposals	-	-	-	1,475.92	50.05	214.48	62.69	0.12	1,803.26
At 31st March, 2012	42.43	36.60	6,604.62	35,783.57	62.04	251.15	210.28	3.70	42,994.39
Depreciation									
At 1 st April, 2010	-	4.83	1,765.73	18,553.66	61.06	293.50	124.80	-	20,803.58
Charge for the year	-	0.37	191.20	1,686.58	4.12	16.93	22.03	-	1,921.23
Disposals	-	-	-	146.35	0.43	0.01	19.51	-	166.30
At 31st March, 2011	-	5.20	1,956.93	20,093.89	64.75	310.42	127.32	-	22,558.51
Charge for the year	-	0.37	190.83	1,656.94	8.72	12.83	27.69	-	1,897.38
Disposals	-	-	-	1,045.67	35.60	135.07	53.08	-	1,269.42
At 31st March, 2012	-	5.57	2,147.76	20,705.16	37.87	188.18	101.93	-	23,186.47



	La	nd	Buildings	Plant &	Office	Furniture	Vehicles	Live	Total
	Freehold	Leasehold		Equipment	ent Equipment	& Fixtures		Stock	
Impairment Loss									
At 1 st April, 2010	-	-	-	89.00	-	-	-	-	89.00
Charge for the year	-	-	-	339.13	8.92	54.39	-	-	402.44
Disposals	-	-	-	9.03	-	-	-	-	9.03
At 31st March, 2011	-	-	-	419.10	8.92	54.39	-	-	482.41
Charge for the year	-	-	-	-	-	-	-	-	-
Disposals	-	-	-	284.72	8.92	54.39	-	-	348.03
At 31st March, 2012	-	-	-	134.38	-	-	-	-	134.38
Net Block					•				
At 31st March, 2011	42.43	31.40	4,640.52	16,275.29	30.96	91.27	98.58	3.82	21,214.27
At 31st March, 2012	42.43	31.03	4,456.86	14,944.03	24.17	62.98	108.35	3.70	19,673.54

- a. Buildings include ₹ 0.02 Lac representing cost of unquoted fully paid shares held in co-operative housing society.
- b. Buildings include certain portion given on operating lease. It is not practicable to give separate disclosure of gross block, depreciation charge for the year, accumulated depreciation and net block in respect of the same.
- c. Opening balance of gross block, depreciation and net block are adjusted for reclassification of asset categories inter se. These do not have any impact on the aggregate depreciation charge / provision.

2.4.2 Intangible Assets ₹ / Lac

	Computer Software	Total
Gross Block		
At 1st April, 2010	567.06	567.06
Additions	-	-
Disposals	0.42	0.42
At 31st March, 2011	566.64	566.64
Additions	45.04	45.04
Disposals	-	-
At 31st March, 2012	611.68	611.68
Depreciation		
At 1 st April, 2010	555.44	555.44
Charge for the year	2.68	2.68
Disposals	0.42	0.42
At 31st March, 2011	557.70	557.70
Charge for the year	4.51	4.51
Disposals	-	-
At 31st March, 2012	562.21	562.21
Net Block		
At 31st March, 2011	8.94	8.94
At 31st March, 2012	49.47	49.47

2.4.3 Fixed Assets Pertaining to Discontinuing Operations and held for Sale

₹/Lac

	La	nd	Buildings	Plant &	Office	Furniture	Vehicles	Live	Total
	Freehold	Leasehold		Equipment	Equipment	& Fixtures		Stock	
Gross Block									
At 1 st April, 2010	-	17.70	113.74	216.91	10.85	8.89	-	-	368.09
Additions	-	-	-	-	-	-	-	-	-
Disposals	-	-	-	13.38	-	1.13	-	-	14.51
At 31 st March, 2011	-	17.70	113.74	203.53	10.85	7.76	-	-	353.58
Additions	-	-	-	-	-	-	-	-	-
Disposals	-	17.70	113.74	203.53	10.85	7.76	-	-	353.58
At 31 st March, 2012	-	-	-	-	-	-	-	-	-
Depreciation									
At 1 st April, 2010	-	1.21	17.96	142.83	4.37	7.05	-	-	173.42
Charge for the year	-	0.26	3.80	3.06	-	-	-	-	7.12
Disposals	-	-	-	10.34	-	1.11	-	-	11.45
At 31 st March, 2011	-	1.47	21.76	135.55	4.37	5.94	-	-	169.09
Charge for the year	-	0.19	2.82	2.04	-	-	-	-	5.05
Disposals	-	1.66	24.58	137.59	4.37	5.94	-	-	174.14
At 31st March, 2012	-	-	-	-	-	-	-	-	-
Impairment Loss									
At 1 st April, 2010	-	-	-	58.24	6.48	1.84	-	-	66.56
Charge for the year	-	-	-	-	-	-	-	-	-
Disposals	-	-	-	2.33	-	0.02	-	-	2.35
At 31st March, 2011	-	-	-	55.91	6.48	1.82	-	-	64.21
Charge for the year	_	-	-	-	-	-	-	-	-
Disposals	-	-	-	55.91	6.48	1.82	-	-	64.21
At 31 st March, 2012	_	_	-	-	-	-	-	-	-
Net Block									
At 31 st March, 2011	-	16.23	91.98	12.07	-	-	-	-	120.28
At 31st March, 2012	-	-	-	_	-	-	-	-	-

2.4.4 Loans & Advances ₹ / Lac

	Long-1	Гerm	Short-	Гегт
	As at 31.03.2012	As at 31.03.2011	As at 31.03.2012	As at 31.03.2011
Unsecured, Considered Good unless stated otherwise			•	
Capital Advances	76.68	10.32		•••••••••••••••••••••••••••••••••••••••
Security Deposits	164.68	111.14	•	•••••••••••••••••••••••••••••••••••••••
Loans and Advances to Related Parties	-	-		3.91
Other Loans and Advances		•	•	•••••••••••••••••••••••••••••••••••••••
Advances for Goods / Services			•	



	Long-T		Short-1	
	As at	As at	As at	As at
	31.03.2012	31.03.2011	31.03.2012	31.03.2011
Unsecured, Considered Good		_	506.51	420.89
Doubtful	_	-	7.44	3.44
Excise Rebates / Refunds Receivable				
Unsecured, Considered Good	_	_	50.33	220.18
Doubtful	_	_	70.87	-
Balances with Statutory Authorities	79.29	••••••	21.97	198.63
Loans and Advances to Employees	26.96	28.22	32.96	35.85
Prepaid Expenses	_	_	109.59	60.14
Other Receivables	_	_	12.00	14.82
Direct Taxes Refundable (Net of Provisions)	94.21	94.18	_	_
Payments Under Protest	430.05	416.00	_	_
	630.51	538.40	811.67	953.95
Provision for Doubtful Advances	_	-	(78.31)	(3.44)
	630.51	538.40	733.36	950.51
	871.87	659.86	733.36	954.42
Detail of Payments Under Protest is as follows:				₹/Lac
			As at 31.03.2012	As at 31.03.2011
Electricity Cess (Refer note 2.9.2)	•••••	• • • • • • • • • • • • • • • • • • •	408.01	408.01
Entry Tax		•	20.84	7.44
Others			1.20	0.55
			430.05	416.00

Based on legal advice, discussions with the solicitors etc., the management believes that there is fair chance of decisions in the Company's favour in respect of all the items listed above and no value adjustment is considered necessary.

Direct taxes refundable represent amounts recoverable from the Income Tax Department for various assessment years. In respect of disputed demands, Company has filed appeals which are pending at various levels and for assessment years where the issues have been decided in favour of the Company, Company is in the process of reconciling / adjusting the same with the department. Necessary value adjustments shall be made on final settlement by the Department.

2.4.5 Other Assets ₹ / Lac

Non-cu	irrent	Curr	ent
As at 31.03.2012	As at 31.03.2011	As at 31.03.2012	As at 31.03.2011
••••••••••••••••••	•••••••••••	••••••••••	••••••
		455.35	290.75
		444.61	1,115.09
21.29	13.89	24.35	25.69
			94.24
3.41	6.82	3.41	3.41
115.70	75.04		
140.40	95.75	927.72	1,529.18
	As at 31.03.2012 21.29 3.41 115.70	31.03.2012 31.03.2011 21.29 13.89 3.41 6.82 115.70 75.04	As at 31.03.2012 As at 31.03.2011 As at 31.03.2012 455.35 444.61 21.29 13.89 24.35 3.41 6.82 3.41 115.70 75.04

Current Investments

2.5.1

In respect of subsidies receivable under the Technology Up-gradation Fund Scheme (TUFS) for Textiles established by Government of India, the lending institutions are in process of claiming reimbursement from the nodal agency in accordance with CDR letter dated March 26, 2009 and subsequent communications. Company expects the amount to be realized within next 12 months and is subject to adjustments that may arise on final settlement.

₹ / Lac

2.3.1	Current investments		V / LdC
	•••••••••••••••••••••••••••••••••••••••	As a 31.03.201	
	(Valued at Lower of Cost and Fair Value, unless stated otherwise)	31.03.201	• • • • • • • • • • • • • • • • • • • •
	Investments in Equity Instruments	•••••••••••	······································
	Quoted	······································	
	BPL Engineering Limited	······································	·····
	7,700 (Previous Year 7,700) Equity Shares of ₹10 each Fully Paid (#) (*)		- –
	State Bank of Bikaner & Jaipur		
	8,100 (Previous Year 5,600) Equity Shares of ₹10 each Fully Paid	12.7	7 3.02
		12.7	7 3.02
	Aggregate Amount of Quoted Investments	12.7	7 3.02
	Market Value of Quoted Investments	32.6	2 29.09
	Aggregate Amount of Unquoted Investments		
	Aggregate Provision for Diminution in Value of Investments (#)	5.7	8 5.78
	* As per information available in public domain, shares of BPL Engineering Limited are su Stock Exchange of India Limited.	uspended from tradir	g on the National
2.5.2	Inventories (Valued at Lower of Cost and Net Realizable Value)		₹ / Lac
	•••••••••••••••••••••••••••••••••••••••	As a	t As at
		31.03.201	
	Raw Materials (Refer Note 2.7.1)	3,872.3	4 7,428.46
	[Includes Material in Transit ₹ 18.06 Lac; 2011: Nil]	•••••••••••••••••••••••••••••••••••••••	
	Finished Goods (Refer Note 2.7.3)	1,216.8	5 1,638.51
	[Includes Material in Transit ₹ 95.06 Lac; 2011: ₹ 33.42 Lac]		
	Work-in-Progress (Refer Note 2.7.3)	1,017.4	5 1,109.88
	Stores and Spares	170.5	2 199.57
	Others		
	Packing Materials	20.6	5 29.16
	Fuels	227.6	1 255.98
	Waste	51.4	2 142.62
		6,576.8	4 10,804.18
2.5.3	Trade Receivables	••••••	₹ / Lac
		As a	t As at
	Unsecured, Considered Good unless stated otherwise	31.03.201	2 31.03.2011
	Outstanding for a Period Exceeding Six Months from the Date they are due for Payment		
	Unsecured, Considered Good	4.2	6 15.82
	Doubtful	117.4	5 207.06
		121.7	1 222.88
	Provision For Doubtful Receivables	107.5	7 207.06
		(A) 14.1	4 15.82



		As at	As at
		31.03.2012	31.03.2011
Other Receivables	•		
Unsecured, Considered Good		3,768.55	5,612.08
Doubtful			39.50
		3,768.55	5,651.58
Provision For Doubtful Receivables			7.90
	(B)	3,768.55	5,643.68
Total (A + B)		3,782.69	5,659.50

Trade receivables, outstanding for a period exceeding six months from the date they are due for payment, considered doubtful, include ₹ 9.88 lac (Previous year Nil) where the buyers have withheld payments on account of quality claims. Necessary provisions for these claims have been made pending final settlement.

Other trade receivables, considered doubtful, include ₹ Nil (Previous Year ₹ 31.60 lac) recoverable from Export Credit Guarantee Corporation of India Limited.

2.5.4 Cash and Bank Balances ₹/ Lac

	Non-Current		Current	
-	As at 31.03.2012	As at 31.03.2011	As at 31.03.2012	As at 31.03.2011
Cash and Cash Equivalents	• • • • • • • • • • • • • • •	• • • • • • • • • • • • • • • • • • • •	••••••••	•••••••
Balances with Banks	•	•••••••••••••••••••••••••••••••••••••••	•••••••••••••••••••••••••••••••••••••••	••••••
In Current and Cash Credit Accounts			132.30	159.78
In Deposit Accounts, with Original Maturity of upto 3 months			18.53	62.95
Cheques on Hand			0.06	15.02
Cash on Hand (Including Foreign Currency Notes)			18.99	14.18
Others				
Post Office Saving Account			0.01	0.01
			169.89	251.94
Other Bank Balances				
Held as Margin Money	109.37	69.70	_	-
Under Lien with Government Departments	6.33	4.09	-	-
Balances in Savings Account (Employees' Security)	_	_	0.01	0.01
Deposits with Original Maturity for more than 3 months but Less than 12 months	_	_	373.00	-
Deposits With Original Maturity For 12 Months And More	_	1.25	1.25	_
	115.70	75.04	374.26	0.01
Amount disclosed under the head "Other Non-Current Assets" (Refer note 2.4.5)	(115.70)	(75.04)	•	
	_	_	544.15	251.95

5.1	Revenue from Operations			₹/Lac
		Year 31.03	Ended .2012	Year Ended 31.03.2011
	Sale of Products	•••••••••••••••••	•••••••••••	•••••
	Manufactured Goods			
	Yarn	25,973.35	26,453.05	
	Fabric	11,855.71	11,873.58	
	Garments / Made-ups	8,092.10	5,534.08	•••••
	Cotton / Other Waste	4,613.83	3,516.15	
	Traded Goods			
	Yarn	433.33	1,998.40	
		50,9	68.32	49,375.26
	Sale of Services	••••••••••••	••••••••••••	•••••
	Job Charges	323.21	88.32	
	•••••	3	23.21	88.32
	Other Operating Revenues	••••••••••••••••	••••••••••••	•••••
	Sale of Surplus Captive Power	8.26	303.87	
	Sale of Scrap	168.82	128.07	
	Export Incentives	2,148.79	1,174.08	
		2,3	25.87	1,606.02
		53,6	17.40	51,069.60
	Less: Excise Duty	G	26.13)	(30.59)
		53,5	91.27	51,039.01
5.2	Other Income			₹/La
			Year Ended 31.03.2012	Year Ended 31.03.2011
	Interest Income	•••••	66.13	36.94
	Dividend on Current Investments		0.75	1.21
	Other Non-operating Income		•	•••••
	Exchange Gain, Net		263.82	436.27
	Profit on Sale of Fixed Assets		26.71	6.74
	Miscellaneous Income		301.41	313.76
	••••••••••••	••••••	658.82	794.92

Miscellaneous income includes adjustment relating to previous year ₹ 3.41 Lac (previous period ₹ 0.05 Lac)



Cost of Material Consumed			₹ / Lac
		Year Ended 31.03.2012	Year Ended 31.03.2011
Raw Material Consumed	••••••••••••••••••••••••	•••••••••••	• • • • • • • • • • • • • • • •
Cotton	27,407.47	24,469.22	•••••••••
Other Fibers	401.06	51.97	
Dyes & Chemicals	1,710.05	1,459.73	
Embellishments	718.76	473.02	
		30,237.34	26,453.94
Purchases (for Consumption)			
Yarn	3,219.70	3,662.09	
Fabric	624.53	533.87	
		3,844.23	4,195.96
Other Materials Consumed			
Packing Materials	646.83	593.09	
	•••••	646.83	593.09
		34,728.40	31,242.99
The above consumption figures are disclosed on the ascertained on physical count, unserviceable items etc		are after adjusting excesses	and shortages
Breakup of raw material inventory is as under :			₹/Lac
	•••••	As at	As at
	•••••	31.03.2012	31.03.2011
Cotton		3,733.77	7,227.57
Other Fibers		28.46	78.41
Dyes & Chemicals		73.81	94.31
Embellishments	•••••	36.30	28.17
	•••••	3,872.34	7,428.46
Purchases of Stock-in-Trade			₹/Lac
••••••	•••••	Year Ended	Year Ended
	•••••	31.03.2012	31.03.2011
Purchases (for Trading)			
Yarn	•••••	347.40	1,765.83
		347.40	1,765.83

2.7.3	Changes in Inventories of Finished Goods, Work-in-Progress and Stock-in-Trade		₹/Lac
	Year En 31.03.20		(Increase) / Decrease
	Inventories (at Close)	• • • • • • • • • • • • • • • • • • • •	••••••
	Finished Goods 1,216	.85 1,638.51	421.66
	Work-in-Progress 1,017	.45 1,109.88	92.43
	Waste 51	.43 142.62	91.19
	2,285	.73 2,891.01	605.28
	Inventories (at Opening)		
	Finished Goods 1,638	.51 1,311.75	(326.76)
	Work-in-Progress 1,109	.88 863.32	(246.56)
	Waste 142	.62 64.57	(78.05)
	2,891	.01 2,239.64	(651.37)
	605	.28 (651.37)	
	Breakup of Finished Goods is as under :		₹ /Lac
	Finished Goods	As at 31.03.2012	As at 31.03.2011
	Yarn	631.37	945.46
	Fabric	515.05	608.62
	Textile Made-ups	70.43	84.43
		1,216.85	1,638.51
	Breakup of Work in Progress is as under :	••••	₹/Lac
		As at 31.03.2012	As at 31.03.2011
	Work-in-Progress		
	Spinning & Yarn Dyeing	472.48	691.38
	Knitting & Processing	427.12	329.63
	Textile Made-ups	117.85	88.87
		1,017.45	1,109.88
2.7.4	Employee Benefit Expense		₹/Lac
		Year Ended 31.03.2012	Year Ended 31.03.2011
	Salaries and Wages	3,759.57	3,285.10
	Contribution to Provident and other Funds	291.12	247.57
	Staff Welfare Expenses	88.63	114.02
		4,139.32	3,646.69



1,897.38

4.52

1,921.23

2.68

2.7.5	Finance Costs		₹/Lac
		Year Ended 31.03.2012	Year Ended 31.03.2011
	Interest Expense	2,462.78	2,215.06
	Interest Expense on Statutory Payments	15.39	0.62
	Other Borrowing Costs	93.92	100.54
	Exchange Difference to the Extent Considered as an Adjustment to Borrowing Costs	115.95	12.62
		2,688.04	2,328.84
2.7.6	Depreciation and Amortization Expense		₹/Lac
		Year Ended 31.03.2012	Year Ended 31.03.2011

Depreciation of Tangible Assets

Amortization of Intangible Assets

Upto financial year 1999-2000, Company was treating plant & machinery of spinning unit as continuous process plant and accordingly charging depreciation based on an estimated useful life of 18 years. The estimated useful life was then revised to 13 years on the basis of the then available technology indicators. From 2008-2009, based on usage, technology and efficiency parameters, the Company, in order to reflect a more appropriate preparation / presentation of financial statements, revised the estimated useful life of such plant & machinery by reinstating the same to 18 years.

Had the depreciation been provided at rates applicable for triple shift operations, the depreciation charge for the period would have been higher by \raiset 137.63 Lac (Previous period - \raiset 230.16 Lac).

2.7.7	Other Expenses	₹ / Lac
4././	Other Expenses	V / Lac

	Year Ended	Year Ended
	31.03.2012	31.03.2011
Consumption of Stores and Spare Parts	1,268.62	1,189.65
Job Work Charges	1,535.77	1,425.05
Power & Fuel	4,068.57	3,615.39
Repairs and Maintenance		
Plant & Machinery	153.76	109.81
Buildings	8.03	7.98
Others	88.45	89.75
Insurance	72.85	63.58
Rent	185.97	206.94
Rates and Taxes, Excluding Taxes on Income	151.17	38.47
Prior Period Adjustments	9.93	149.49
Freight & Forwarding	976.54	938.42
Commission to Selling Agents	503.34	603.38
Other Selling Expenses	500.74	411.46
Provision for Doubtful Debts and Advances	80.21	11.70
Excise Duty (Incl. Adjustment in Stocks)	(48.12)	36.37
Loss on Sale / Discard of Fixed Assets	140.50	29.85
Other Expenses	892.01	925.89
Amortisation of Expenses	3.41	3.41
	10,591.75	9,856.59

Other Expenses include following Payments to the Statutory Auditor	rs (excluding Service Tax)	₹/Lac
	Year Ended 31.03.2012	Year Ended 31.03.2011
As Auditor	••••••••••••	••••••••
Statutory Audit	14.00	12.00
Limited Review	1.50	1.50
Tax Audit	1.00	1.00
Other Services	1.0 7	2.69
Reimbursement of Expenses	1.01	0.49

2.8.1 Discontinued Operation

In July, 2006, the Board of Directors resolved substantive downsizing of the Company's manufacturing facility at Jammu in the State of Jammu & Kashmir. After obtaining necessary approval for closure from the state regulatory authorities in March, 2007, the Board of Directors formally approved closure of the unit and relocation / disposal of its assets in May, 2007.

Jammu unit's operations have been shown under unallocated items in the segment information. Company has completed the process of disposing the unit's remaining assets during the current financial year.

The carrying value of fixed assets (net block) as at March 31, 2011 pending disposal was ₹ 120.28 Lac. During the year Company has disposed all these assets and recognised a profit of ₹ 575.31 Lac on disposal.

Following statement shows the revenue and expenses of discontinuing operation:		₹ / Lac
	Year Ended	Year Ended
	31.03.2012	31.03.2011
Revenue from Operations		
Other Income	3.19	1.87
Total Income	3.19	1.87
Expenses	16.76	31.26
Depreciation	5.05	7.12
Pre-Tax Profit / (Loss) from Operations	(18.62)	(36.51)
Net Profit on Sale of Fixed Assets	575.31	5.1 <i>7</i>
Profit / (Loss) Before Tax	556.69	(31.34)
Taxation		
Profit / (Loss) After Tax	556.69	(31.34)
As at end of the year, the Carrying Amount of Assets & Liabilities of the Discontinued Ope	eration were as follows:	₹/Lac
•••••	As at	As at
	31.03.2012	31.03.2011
Fixed Assets (Net Block)	_	120.28
Current Assets, Loans & Advances	-	14.78
Total Assets	_	135.06
Current Liabilities	-	9.92
Advance Towards Land	_	150.00
Total Liabilities		159.92
The net Cash Flows Attributable to the Discontinuing Operation are as below:		₹/Lac
•••••	Year Ended	Year Ended
	31.03.2012	31.03.2011
Net Cash from / (Used in) Operating Activities	(23.36)	(31.15)
Net Cash from / (Used in) Investing Activities	540.60	155.90
Net Cash from / (Used in) Financing Activities		_
Net Cash Inflows/(Outflows)	517.24	124.75
	• • • • • • • • • • • • • • • • • • • •	***************************************



2.9.1 Earnings Per Share

•••••	••••••	2011-12		2010	0-11
		Basic	Diluted	Basic	Diluted
Numerator	₹ In Lac				
Net Income / (Loss) for the Year		(195.31)	(195.31)	1286.67	1286.67
Less: Dividend on Cumulative Prefe	erence Shares & Tax Thereon	217.14	217.14	209.23	209.23
Add: Interest (Net of Tax)		-	-	-	1026.67
Net Earnings / (Loss) for per Share C	Calculation	(412.45)	(412.45)	1077.44	2104.11
Denominator					
Weighted Average Number of Equi	ty Shares	4,15,08,000	4,15,08,000	4,15,08,000	4,15,08,000
Dilutive Potential Equity Shares		-	-	-	22,02,69,915
Total Average Equivalent Shares		-	4,15,08,000	-	26,17,77,915
Net Earnings / (Loss) Per Share	Rupees	(0.99)	(0.99)	2.60	0.80
Nominal Value Per Share	Rupees	10	10	10	10

Potential equity options exist in the form of right of CDR lenders to convert 20% of their debt outstanding beyond seven years from the date of CDR Letter into equity capital, more fully explained in Note 2.1.1. Potential options may also arise in the event of default in payment due on loan funds. For the current year, diluted earnings per share is same as the basic calculation, as the inclusion of any equity options would be anti-dilutive, but these options could be dilutive in future.

2.9.2 Contingent Liabilities not Provided for in respect of:

₹ / Lac

		As at 31.03.2012	As at 31.03.2011
a)	Claims Against the Company not Acknowledged as Debts	13.00	14.56
b)	Income Tax Matters in Dispute	27.64	28.29
c)	Sales Tax Matters in Dispute	1.85	0.55
d)	Excise / Customs / Service Tax Matters in Dispute	378.81	322.07
e)	Entry Tax Matters in Dispute	74.45	74.45
f)	The Government of Madhya Pradesh had imposed electricity cess on captive generation of electricity vide the Madhya Pradesh Upkaar (Dwitiya Sanshodhan) Adhiniyam, 2005. The imposition of cess was challenged by the Company along with other industrial units before the Hon'ble High Court of Madhya Pradesh. In the meanwhile the State Government passed legislation revoking imposition of the cess effective 17.8.2007. The Hon'ble High Court dismissed the petition and matter is now pending before the Supreme Court for final decision. The entire amount involved has been paid.	408.01	408.01
g)	The Madhya Pradesh Government imposed renewable energy obligation on power produced from captive power plants vide their Notification dated 09.11.2010. The same has been challenged by Company in the Hon'ble High Court of Madhya Pradesh, as being violative of Article 14 and 19 (1) (g) of the Constitution so far as these provisions relate to captive power plants. Liability estimated on a tentative basis.	50.80	13.80
h)	Arrears of dividends on Cumulative Preference Shares, excluding tax thereon (note 2.1.2)	36.00	_

Based on legal advice, discussions with the solicitors, etc., the management believes that there is fair chance of decisions in the Company's favour in respect of all the items listed at (a) to (g) above and hence no provision is considered necessary against the same. The management believes that the ultimate outcome of these proceedings will not have a material adverse effect on the Company's financial position and results of operations.

2.9.3 **Obligations and Commitments Outstanding:** ₹ / Lac As at As at 31.03.2012 31.03.2011 a) Estimated value of contracts remaining to be executed on capital account and not provided 184.44 113.39 for (net of advances) Bills discounted with banks b) 3,760.49 3,310.92 Export obligations under the Export Promotion Capital Goods Scheme, remaining to be 32.387.59 31,143.34 fulfilled within the specified period 2.9.4 Derivative instruments and unhedged foreign currency exposure

· ·	,			
•••••	• • • • • • • • • • • • • • • • • • • •	• • • • • • • • • • • • • • • • • • • •	As At	As At
Category	Purpose	Currency	31.3.2012	31.3.2011
	• • • • • • • • • • • • • • • • • • • •	• • • • • • • • • • • • • • • • • • • •		
0 11				

Category	Purpose	Currency	31.3.2012	31.3.2011
Sell	Hedging	USD	82.50	60.37
	Hedging	Euro	7.00	7.00

Particulars of Unhedged Foreign Currency Exposure as at the Balance Sheet date

Foreign currency forward contracts outstanding as at the balance sheet date

Amount in Lac

Amount in Lac

		As At 31.3.2012		As At 31.3	3.2011
Particulars	Currency	Amount in Foreign Currency	Amount in INR	Amount in Foreign Currency	Amount in INR
Trade Receivables	USD	-	-	37.02	1,650.71
	Euro	-	-	-	-
	GBP	0.07	5.76	1.70	122.11
Commission Payable	USD	2.70	137.15	6.11	272.67
	Euro	0.07	5.02	0.07	4.31
	GBP	-	0.31	0.04	3.20
Advance from Customer	USD	1.59	80.87	1.07	47.67
Import Creditors	USD	0.85	43.33	-	-
	Euro	_	0.01	-	-

- 2.9.5 The response to letters sent by the Company requesting confirmation of balances has been insignificant. In the management's opinion, adjustments on reconciliation of the balances, if any required, will not be material in relation to the financial statements of the Company and the same will be adjusted in the financial statements as and when the confirmations are received and reconciliations completed.
 - Inventories, loans & advances, trade receivables and other current / non-current assets are reviewed annually and in the opinion of the management do not have a value on realization in the ordinary course of business, less than the amount at which they are stated in the Balance Sheet.

Lease Commitments 2.9.6

The Company leases space for office and other facilities under various operating leases for periods ranging between three to five years along with options that permit renewals for additional periods.

Future minimum commitments in respect of the operating leases that have remaining non-cancelable terms are set out below.

		V/Lac
	As at	As at
	31.03.2012	
Within one year		42.62
One year to five years	-	-



69.99

55.85

b) The Company has taken motor cars on operating lease, which are non-cancelable for tenure of four years. The total amount recognised in the Statement of Profit & Loss on account of rental expense for these operating leases, for the year, is ₹ 1.93 Lacs (Previous period - ₹ 2.90 Lacs).

Future minimum commitments payable under these operating leases are as under:		₹/Lac
	As at 31.03.2012	As at 31.03.2011
Within one year	_	1.93
One year to five years	_	_

2.9.7 Employee Benefit Obligations

Defined Contribution Plans

The Company makes contributions towards provident fund and superannuation fund, to defined contribution retirement benefit plans for qualifying employees. The provident fund plan is operated by the Regional Provident Fund Commissioner and the superannuation fund is administered by the Trustees of the 'Maral Overseas Limited Senior Executive Superannuation Fund'. Under the schemes, the Company is required to contribute a specified percentage of payroll cost to the retirement benefit schemes to fund the benefits.

The contributions payable to these plans by the Company are at rates specified in the rules of the schemes. The amounts recognized as expense for defined contribution plans are as follows:

·		₹ /Lac
	Year ended	Year ended
		31.03.2011
Provident Fund	179.46	153.49
Superannuation Fund	30.45	29.29

Defined Benefit Plan

Net Liability

The Company makes annual contributions to the Employees' Group Gratuity-cum-Life Insurance Scheme of ICICI Prudential Life Insurance Company Limited, a funded defined benefit plan for qualifying employees. The scheme provides for lump sum payment to vested employees at retirement, death while in employment or on termination of employment of an amount equivalent to 15 days salary (last drawn salary) payable for each completed year of service or part thereof in excess of six months. Vesting occurs upon completion of five years of service.

The present value of the defined benefit obligation and the related current service cost were measured using the Projected Unit Credit Method with actuarial valuations being carried out at each balance sheet date.

The amounts recognized in the statement of profit and loss are as follows:		₹ /Lac
	Year ended 31.03.2012	Year ended 31.03.2011
Current Service Cost	42.90	35.88
Interest Cost	29.68	23.61
Expected Return on Plan Assets	(29.33)	(27.09)
Recognized Net Actuarial (Gain) / Loss	26.74	23.46
Total Included in 'Employee Benefit Expense'	69.99	55.85
Actual Return on Plan Assets	21.14	17.43
The Amounts Recognized in the Balance Sheet are as follows:		₹ /Lac
	As At 31.03.2012	As At 31.03.2011
Present Value of Obligation	420.08	349.17
Fair Value of Plan Assets	350.09	293.32
Net Liability	69.99	55.85
Amounts in Balance Sheet	-	-
Liability	69.99	55.85
Asset	-	_

		3 //
Changes in Present Value of Defined Benefit Obligation:		₹/Lac
	Year ended	Year ended
	31.03.2012	31.03.2011
Obligations at Period beginning	349.17	295.09
Current Service Cost	42.90	35.88
Interest Cost	29.68	23.61
Benefits Paid / Payable	(20.22)	(19.20)
Actuarial (Gain) / Loss	18.55	13.80
Obligations at Period end	420.08	349.17
Changes in the Fair Value of Plan Assets:		₹ /Lac
	Year ended	Year ended
	31.03.2012	31.03.2011
Plan Assets at Period beginning, at Fair Value	293.32	270.86
Expected Return on Plan Assets	29.33	27.09
Actuarial (Gain) / Loss	(8.19)	(9.66)
Contributions by Employer	55.85	24.23
Benefits Paid / Payable	(20.22)	(19.20)
Plan Assets at Period end, at Fair Value	350.09	293.32
The Major Categories of Plan Assets as a Percentage of Total Plan Assets are as follows:		
•••••••••••••••••••••••••••••••••••••••	As At	
		As At
	31.03.2012	As At 31.03.2011
Insurer Managed Funds		
Insurer Managed Funds Others	31.03.2012	31.03.2011
	31.03.2012	31.03.2011
Others	31.03.2012 100%	31.03.2011 100%
Others	31.03.2012	31.03.2011
Others	31.03.2012 100% - Year ended	31.03.2011 100% – Year ended
Others The assumptions used in Accounting for the Gratuity Plan are set out as below:	31.03.2012 100% ——————————————————————————————————	31.03.2011 100% - Year ended 31.03.2011
Others The assumptions used in Accounting for the Gratuity Plan are set out as below: Discount Rate	31.03.2012 100% — Year ended 31.03.2012 8.50%	31.03.2011 100% - Year ended 31.03.2011 8.00%
Others The assumptions used in Accounting for the Gratuity Plan are set out as below: Discount Rate Expected Rate of Return on Plan Assets	31.03.2012 100% ——————————————————————————————————	31.03.2011 100% - Year ended 31.03.2011 8.00% 10.00%
Others The assumptions used in Accounting for the Gratuity Plan are set out as below: Discount Rate Expected Rate of Return on Plan Assets Future Salary Increase Rate	31.03.2012 100% ——————————————————————————————————	31.03.2011 100% - Year ended 31.03.2011 8.00% 10.00%
Others The assumptions used in Accounting for the Gratuity Plan are set out as below: Discount Rate Expected Rate of Return on Plan Assets Future Salary Increase Rate Employee Turnover	31.03.2012 100% - Year ended 31.03.2012 8.50% 10.00% 6.00%	31.03.2011 100% - Year ended 31.03.2011 8.00% 10.00% 5.50%
Others The assumptions used in Accounting for the Gratuity Plan are set out as below: Discount Rate Expected Rate of Return on Plan Assets Future Salary Increase Rate Employee Turnover Up to 30 Years	31.03.2012 100% ———————————————————————————————————	31.03.2011 100% - Year ended 31.03.2011 8.00% 10.00% 5.50%
Others The assumptions used in Accounting for the Gratuity Plan are set out as below: Discount Rate Expected Rate of Return on Plan Assets Future Salary Increase Rate Employee Turnover Up to 30 Years From 31 to 44 Years	31.03.2012 100% Year ended 31.03.2012 8.50% 10.00% 6.00% 3.00 2.00	31.03.2011 100% ———————————————————————————————————
Others The assumptions used in Accounting for the Gratuity Plan are set out as below: Discount Rate Expected Rate of Return on Plan Assets Future Salary Increase Rate Employee Turnover Up to 30 Years From 31 to 44 Years	31.03.2012 100% Year ended 31.03.2012 8.50% 10.00% 6.00% 3.00 2.00	31.03.2011 100% Year ended 31.03.2011 8.00% 10.00% 5.50% 3.00 2.00 1.00
Others The assumptions used in Accounting for the Gratuity Plan are set out as below: Discount Rate Expected Rate of Return on Plan Assets Future Salary Increase Rate Employee Turnover Up to 30 Years From 31 to 44 Years	31.03.2012 100% Year ended 31.03.2012 8.50% 10.00% 6.00% 3.00 2.00 1.00	31.03.2011 100% Year ended 31.03.2011 8.00% 10.00% 5.50% 3.00 2.00

The estimates of future salary increase, considered in actuarial valuation, take account of inflation, seniority, promotions and other relevant factors such as supply and demand in the employment market.

The Company evaluates these assumptions annually based on its long-term plans of growth and industry standards.

The discount rate is based on prevailing market yields of Indian government bonds, as at the balance sheet date, consistent with the currency and estimated term of the post employment benefit obligations.

The expected rate of return on plan assets is based on the expectation of the average long term rate of return expected on investments of the fund during the estimated term of the obligations.



Amounts for the Current and Previous Four Periods are as follows:

Defined Benefit Gratuity Plans ₹/Lac Year ended Period ended Period ended Year ended Year ended 31.03.2012 31.03.2011 31.03.2010 30.09.2009 31.03.2008 **Defined Benefit Obligation** 420.08 349.17 295.09 289.19 258.56 Plan Assets 350.09 293.32 270.86 240.92 206.14

Surplus / (Deficit) (69.99)(52.42)(55.85)(24.23)(48.28)Experience Adjustments on Plan Liabilities (21.13)(15.42)(12.82)21.77 Experience Adjustments on Plan Assets (8.19)(9.66)(1.03)(0.19)

2.9.8 Related Party Disclosures

Following information regarding related parties has been determined on the basis of criteria specified in AS-18 "Related Party Disclosures".

- a) Related Parties with whom transactions have taken place :
 - i) Key Management Personnel
 - Shri Ravi Jhunjhunwala, Chairman
 - Shri Shekhar Agarwal, Managing Director
 - ii) Relatives of Key Management Personnel
 - Smt. Shashi Agarwal
 - Shri Shantanu Agarwal
 - Shekhar Agarwal (HUF)
 - iii) Enterprises Owned or Significantly Influenced by Key Management Personnel or their Relatives
 - RSWM Limited
 - HEG Limited
 - BMD Private Limited
 - Agarwal Trademart Private Limited
 - Ultramarine Impex Private Limited
 - Apeksha Vyapar Private Limited
 - BSL Limited
 - Cheslind Textiles Limited
 - Pawanputra Trading Private Limited
 - Sita Nirman Private Limited
- b) Transactions with Related Parties:

		₹ /Lac
	2011-12	2010-11
i) For the Parties Referred to in item (i) above		
Sitting Fee paid to	······································	······································
– Shri Ravi Jhunjhunwala, Chairman	0.80	0.80
Remuneration paid to	•	
– Shri Shekhar Agarwal, Managing Director		
Salary and Allowances	42.40	42.40
Contribution to PF and Superannuation	6.48	6.48
Remuneration does not include provisions made for gratuity and leave benefits, as they are determined on an actuarial basis for the Company as a whole		
Consideration received for Assignment of Key Man Insurance Policy to		
– Shri Shekhar Agarwal, Managing Director	_	226.80

•••••	2011-12	₹/Lac 2010-11
For the Parties referred to in item (ii) above		
Rent paid to		•••••••••
– Smt. Shashi Agarwal	2.25	2.25
– Shri Shantanu Agarwal	2.25	2.25
– Shekhar Agarwal (HUF)	1.50	1.50
Share Application Money received and refunded		
– Shri Shantanu Agarwal	_	35.00
) For the Parties referred to in item (iii) above		
Sale of Materials		
– RSWM Limited	554.54	522.05
– BSL Limited	1.84	
Purchase of Materials		
– RSWM Limited	520.96	762.24
- BSL Limited	8.50	5.05
Cheslind Textiles Limited	_	23.87
Outstanding 'Due from'		
- HEG Limited		3.92
Outstanding 'Due to'	······································	3.32
- RSWM Limited	24.79	37.21
Ultramarine Impex Private Limited		2.27
Apeksha Vyapar Private Limited		3.71
Agarwal Trademart Private Limited		55.59
- BSL Limited		3.34
Rent paid	······	3.3-1
- RSWM Limited	55.04	55.04
Job Charges received	33.04	
- RSWM Limited	0.29	
Job Charges paid	0.23	
- RSWM Limited	40.47	22.21
	40.47	
Reimbursement of Expenses paid — RSWM Limited	115 21	111 5/
···•	115.31	111.54
- BMD Private Limited	_	0.28
- HEG Limited	- 0.16	0.06
- BSL Limited	0.16	
Interest received	0.01	
- RSWM Limited	0.01	
Interest paid		0.3=
- RSWM Limited		0.37
Reimbursement of Expenses recovered	46.50	- o -
- RSWM Limited	16.50	7.85
- BMD Private Limited	1.26	0.05
- HEG Limited	0.05	
3% CRPS allotted to		
Pawanputra Trading Private Limited	_	200.00
– Sita Nirman Private Limited		200.00
Share Application Money received and refunded		
- Agarwal Trademart Private Limited		45.00



2.9.9 Segment Information

The Company is currently organized into three business operating segments: Yarn, Fabric and Textile Made-ups. The Company's business segments offer different products and require different technology and marketing strategies.

Yarn includes bought out yarn as well as production of cotton yarn over a wide range of counts, which besides being sold, is also used for further value addition in fabric. It also includes surplus captive & standby power. Fabric includes both bought out fabric as well as the value added activities relating to knitting, dyeing and processing. Textile Made-ups, comprise of made-ups made for renowned international brands.

The accounting principles used in preparation of the financial statements are consistently applied to record revenue and expenditure in individual segments and are as set out in the note on significant accounting policies.

Transfer prices for inter-segment revenues are generally set on an arm's length basis and are eliminated in consolidation.

Revenue and direct expenses in relation to segments are categorized based on items that are individually identifiable or allocable on a reasonable basis to that segment. Revenue and expenses, besides financial costs and taxes that are not allocated to operating segments, are included under "Inter Segment & Unallocated Items".

Assets and liabilities represent assets (both tangible and intangible) employed in operations and liabilities owed to third parties that are individually identifiable or allocable on a reasonable basis to that segment. Assets and liabilities excluded from allocation to operating segments, are included under "Inter-Segment & Unallocated items". Capital expenditure includes expenditure incurred during the period on acquisition of segment fixed assets.

The Company's secondary segments are the geographic distribution of activities. Revenue and receivables are specified by location of customers while the other geographic information is specified by location of the assets. North America comprises the United States of America, Canada and Mexico; Europe includes continental Europe (both the east and west), Ireland and the United Kingdom; Africa includes Mauritius; Asian continent has been segregated into the Middle East & Gulf countries while the rest of Asia, other than India has been covered under Far East & South East Asia; Rest of the World comprises all other places except those mentioned above and India.

a) Business Segments ₹ / Lac

Year Ended 31.03.2012	Yarn*	Fabric	Textile Made-ups	Inter Segment & Unallocated Items	Consolidated Total
Sales					
External	32,179.06	12,656.67	8,755.54	-	53,591.27
Inter Segment	12,126.96	4,162.36	-	(16,289.32)	-
Total Revenue	44,306.02	16,819.03	8,755.54	(16,289.32)	53,591.27
Segment Result (Continuing)	566.28	870.70	553.93	-	1,990.91
Segment Result (Discontinuing)	-	-	-	556.69	556.69
Other Income	-	-	-	0.75	0.75
Unallocated Expense	-	-	-	(149.02)	(149.02)
Financial Costs	-	-	-	(2,594.64)	(2,594.64)
Taxes	-	-	-	-	-
Net Profit	-	-	-	-	(195.31)
Assets	25,715.41	4,908.19	1,542.77	1,257.09	33,423.46
Liabilities	3,274.73	1,097.26	896.04	283.22	5,551.25
Capital Employed	22,440.68	3,810.93	646.73	973.87	27,872.21
Capital Expenditure					
Tangible Assets	274.26	190.28	77.92	-	542.46
Intangible Assets	45.04	-	-	-	45.04
Non Cash Expense					
Depreciation & Amortisation	1,340.15	494.83	66.92	5.05	1,906.95
Impairment Losses	-	-	-	-	-
Other Non Cash Expense	-	-	-	3.41	3.41

^{*} Includes captive & standby power

₹ / Lac

Year Ended 31.03.2011	Yarn*	Fabric	Textile Made-ups	Inter Segment And unallocated Items	Consolidated Total
Sales					
External	32,664.22	12,346.62	6,028.17	-	51,039.01
Inter Segment	11,888.55	2,910.30	-	(14,798.85)	-
Total Revenue	44,552.77	15,256.92	6,028.17	(14,798.85)	51,039.01
Segment Result (Continuing)	3,594.23	667.74	(617.11)	-	3,644.86
Segment Result (Discontinuing)	-	-	-	(31.34)	(31.34)
Other Income	-	-	-	1.21	1.21
Unallocated Expense	-	-	-	(142.76)	(142.76)
Financial Costs	-	-	-	(2,185.30)	(2,185.30)
Taxes					
Net Profit	-	-	-	-	1,286.67
Assets	32,969.46	4,968.01	1,763.03	1,692.89	41,393.39
Liabilities	6,181.72	1,310.45	533.94	494.88	8,520.99
Capital Employed	26,787.74	3,657.56	1,229.09	1,198.01	32,872.40
Capital Expenditure					
Tangible Assets	180.30	501.59	30.99	-	712.88
Intangible Assets	-	-	-	-	-
Non Cash Expense					
Depreciation & Amortisation	1,328.06	494.79	95.31	12.87	1,931.03
Impairment Losses	-	-	335.02	67.42	402.44
Other Non Cash Expense	-	-	-	3.41	3.41

^{*} Includes captive & standby power

b) Geographical Segments

₹ / Lac

Year Ended 31.03.2012	North	Europe	Gulf &	Far East &	Africa	Rest of	India*	Total
	America		Middle	South East		the World		
			East	Asia				
Revenue								
Sales to External Customers	825.84	8,128.90	2,807.36	18,442.48	3,204.24	438.02	19,744.43	53,591.27
Other Segment Information								
Segment Assets	47.40	466.86	199.29	1,974.58	58.43	-	29,419.81	32,166.37
Unallocated Assets	-	-	-	-	-	-	1,257.09	1,257.09
Total Assets								
Capital Expenditure								
Tangible Fixed Assets	-	-	-	-	-	-	542.46	542.46
Intangible Assets	-	-	-	-	-	-	45.04	45.04

^{*} Includes surplus captive & standby power

₹/Lac

Year Ended 31.03.2011	North	Europe	Gulf &	Far East &	Africa	Rest of	India*	Total
	America		Middle	South East		the World		
			East	Asia				
Revenue								
Sales to External Customers	725.81	5,537.75	1,587.11	22,082.46	3,778.30	579.90	16,747.70	51,039.03
Other Segment Information								
Segment Assets	120.35	800.87	67.42	3,514.17	330.64	101.95	34,765.12	39,700.52
Unallocated Assets	-	-	-	-	-	-	1,692.89	1,692.89
Total Assets								
Capital Expenditure								
Tangible Fixed Assets	-	-	-	-	-	-	712.88	712.88
Intangible Assets	-	-	-	-	-	-	-	-

^{*} Includes surplus captive & standby power



9.10 Value of Imports Calculated on CIF basis in respect of :				₹/Lac
	•••••	•••••••••••	Year Ended	Year Ended
			31.03.2012	31.03.2011
Raw Materials (Including Purchases for Consumption)			795.77	485.37
Stores & Spare Parts			491.10	412.79
Capital Goods			264.49	485.66
9.11 Expenditure in Foreign Currency				₹/Lac
•••••	• • • • • • • • • • • • • • • • • • • •	• • • • • • • • • • • • • • • •	Year Ended	Year Ended
			31.03.2012	31.03.2011
Travelling			37.02	52.26
Commission & Claims			404.95	477.36
Professional & Consultation			14.77	18.97
			13.34	9.34
Other Matters 9.12 Details of Imported and Indigenous Raw-Material, Stores		· · · · · · · · · · · · · · · · · · ·	•••••	••••••
Other Matters	Year Ended 31	.03.2012	Year Ended 3	
Other Matters 9.12 Details of Imported and Indigenous Raw-Material, Stores		· · · · · · · · · · · · · · · · · · ·	•••••	1.03.2011
Other Matters	Year Ended 31	.03.2012	Year Ended 3	
Other Matters 9.12 Details of Imported and Indigenous Raw-Material, Stores Raw Materials (Including Purchases for Consumption)	Year Ended 31 ₹/Lac	.03.2012	Year Ended 3 ₹ / Lac	%
Other Matters 9.12 Details of Imported and Indigenous Raw-Material, Stores Raw Materials (Including Purchases for Consumption) Imported	Year Ended 31 ₹ / Lac 774.96	.03.2012 %	Year Ended 3 ₹ / Lac 551.59	% 1.80%
Other Matters 9.12 Details of Imported and Indigenous Raw-Material, Stores Raw Materials (Including Purchases for Consumption) Imported Indigenous Stores & Spare Parts Imported	Year Ended 31 ₹ / Lac 774.96 33,306.61	.03.2012 %	Year Ended 3 ₹ / Lac 551.59	% 1.80%
Other Matters 9.12 Details of Imported and Indigenous Raw-Material, Stores Raw Materials (Including Purchases for Consumption) Imported Indigenous Stores & Spare Parts	Year Ended 31 ₹ / Lac 774.96 33,306.61	.03.2012 % 2.27% 97.73%	Year Ended 3 ₹ / Lac 551.59 30,098.31	% 1.80% 98.20%
Other Matters 9.12 Details of Imported and Indigenous Raw-Material, Stores Raw Materials (Including Purchases for Consumption) Imported Indigenous Stores & Spare Parts Imported	Year Ended 31 ₹ / Lac 774.96 33,306.61 96.12	.03.2012 % 2.27% 97.73%	Year Ended 3 ₹ / Lac 551.59 30,098.31	% 1.80% 98.20% 13.39%
Other Matters 9.12 Details of Imported and Indigenous Raw-Material, Stores Raw Materials (Including Purchases for Consumption) Imported Indigenous Stores & Spare Parts Imported Indigenous	Year Ended 31 ₹ / Lac 774.96 33,306.61 96.12	.03.2012 % 2.27% 97.73%	Year Ended 3 ₹ / Lac 551.59 30,098.31	% 1.80% 98.20% 13.39% 86.61%
Other Matters 9.12 Details of Imported and Indigenous Raw-Material, Stores Raw Materials (Including Purchases for Consumption) Imported Indigenous Stores & Spare Parts Imported Indigenous 9.13 Earnings in Foreign Currency	Year Ended 31 ₹ / Lac 774.96 33,306.61 96.12	.03.2012 % 2.27% 97.73%	Year Ended 3 ₹ / Lac 551.59 30,098.31 159.35 1,030.30	% 1.80% 98.20% 13.39% 86.61%
Other Matters 9.12 Details of Imported and Indigenous Raw-Material, Stores Raw Materials (Including Purchases for Consumption) Imported Indigenous Stores & Spare Parts Imported Indigenous 9.13 Earnings in Foreign Currency	Year Ended 31 ₹ / Lac 774.96 33,306.61 96.12	.03.2012 % 2.27% 97.73%	Year Ended 3 ₹ / Lac 551.59 30,098.31 159.35 1,030.30 Year Ended	% 1.80% 98.20% 13.39% 86.61% ₹ / Lac

2.9.14 Till the year ended 31st March 2011, the Company was using pre-revised Schedule VI to the Companies Act 1956, for preparation and presentation of its financial statements. During the year ended 31st March, 2012, the revised Schedule VI notified under the Companies Act 1956, has become applicable to the Company. The Company has reclassified previous year figures to conform to this year's classification.

As per our report of even date

For Doogar & Associates Chartered Accountants Firm Registration No. 000561N

Mukesh Goyal Partner Membership No. 081810

Place: Noida (U.P.) Date: 29th October, 2012 For Ashim & Associates Chartered Accountants Firm Registration No. 006064N

Ashim Agarwal
Partner

Membership No. 084968

For and on behalf of the Board of Directors of Maral Overseas Limited

Ravi Jhunjhunwala Chairman DIN: 00060972

P. S. Puri Chief Financial Officer Shekhar Agarwal Managing Director DIN: 00066113 Vikas Prakash

Company Secretary

FINANCIAL INDICATORS

₹/Lac

S. NO.	DESCRIPTION	2006-2007	2007-2008	2008-2009 (18 months)	2009-10 (6 months)	2010-11	2011-12
1.	Net Turnover	28,991.88	31,890.82	51,862.61	19,962.05	51,039.01	53,591.27
2.	PBIDT	(286.00)	569.26	2,943.36	2,589.62	5,948.98	4,399.68
3.	Interest						
	– Long Term	728.55	1,186.18	2,132.08	783.14	1,503.39	1,448.23
	– Short Term	969.48	1,022.19	1,832.56	468.83	825.45	1,239.81
	– Total	1,698.03	2,208.37	3,964.64	1,251.97	2,328.84	2,688.04
4.	Depreciation	1,701.70	2,648.93	3,125.42	978.73	2,333.47	1,906.95
5.	РВТ	(3,685.73)	(4,288.04)	(4,146.70)	358.92	1,286.67	(195.31)
6.	Provision for Income Tax	(1,235.14)	203.57	40.22	9.14	-	_
7.	PAT	(2,450.59)	(4,491.61)	(4,186.92)	349.78	1,286.67	(195.31)
8.	EPS (Weighted Avg.)	(11.26)	(20.64)	(19.24)	0.69	2.60	(0.99)
9.	Equity Capital	2,175.80	2,175.80	2,175.80	4,150.80	4,150.80	4,150.80
10.	Preference Capital	-	-	1,885.40	2,685.40	3,085.40	3,085.40
11.	Return on Net Worth (%)						
	(PAT/Net Worth)	(39.57)	(262.25)	(302.23)	14.28	32.74	(5.23)
12.	Interest Cover (PBIDT-Tax) / Interest	0.56	0.17	0.73	2.06	2.55	1.64
13.	Debt - Equity	3.54	13.62	17.79	9.32	5.25	4.72
14.	Return on Sales	(8.45)	(14.08)	(8.07)	1.75	2.52	(0.36)
1.	Total Capital Employed	35,998.19	32,130.42	30,264.93	30,104.51	32,862.18	25,211.55
2.	Net Worth	6,192.64	1,712.71	1,385.33	2,448.88	3,929.73	3,562.53
3.	Total Debt	29,805.54	30,418.00	28,879.60	27,655.63	28,932.45	24,302.86
4.	Term Debt	21,939.98	23,323.00	24,644.80	22,818.54	20,650.16	17,636.33
5.	Gross Fixed Assets	42,756.34	46,215.00	44,800.81	44,704.42	45,175.42	43,606.08



QUANTITATIVE DATA

YEAR	Grey YARN MT	Dyed YARN MT	FABRIC MT	PROCESSED FABRIC MT	GARMENT LAC PCS
PRODUCTION					
2006-2007	11,747.810	656.562	3,041.150	2,858.950	60.520
2007-2008	14,817.600	930.323	2,451.690	2,753.470	53.510
2008-2009 (18 months)	23,010.466	1,471.154	3,686.699	4,565.858	52.008
2009-2010 (6 months)	8,451.985	548.161	1,348.028	2,043.342	17.991
2010-2011	16,561.793	1,116.575	3,049.562	3,991.994	36.629
2011-2012	16,003.764	1,107.807	3,457.123	4,084.656	45.443
SALES					
2006-2007	9,688.770	346.596	147.590	1,662.370	60.520
2007-2008	12,030.620	632.473	161.040	1,450.720	57.020
2008-2009 (18 months)	18,384.479	985.689	158.056	3,439.541	53.608
2009-2010 (6 months)	6,827.468	365.755	57.953	1,585.880	18.140
2010-2011	13,070.943	800.244	79.705	3,295.974	39.358
2011-2012	11,909.532	835.711	84.789	3,121.885	45.870

FINANCIAL STATISTICS CAPITAL ACCOUNT

₹/Lac

YEAR	CAPITAL	RESERVES	NET-WORTH
2006-2007	2,175.80	4,046.51	6,192.64
2007-2008	2,175.80	(445.10)	1,712.71
2008-2009	6,036.20	(4,632.02)	1,385.33
2009-2010	6,836.20	(4,373.69)	2,448.88
2010-2011	7,236.20	(3,296.25)	3,929.73
2011-2012	7,236.20	(3,666.86)	3,562.53

REVENUE ACCOUNT

₹/Lac

YEAR	NET SALES	OPERATING COST		PBIDT	INTEREST	DEPRECIATION	PBT	TAX	PAT	
		RAW MATERIAL	PACKING COST	VALUE ADDED						
2006-2007	28,991.88	15,109.49	525.21	13,357.18	(286.00)	1,698.03	1,701.70	(3,685.73)	(1,235.14)	(2,450.59)
2007-2008	31,890.82	16,976.71	502.25	14,411.86	569.26	2,208.37	2,648.93	(4,288.04)	203.57	(4,491.61)
2008-2009 (18 months)	51,862.61	34,532.19	708.74	16,621.68	2,943.36	3,964.64	3,125.42	(4,146.70)	40.22	(4,186.92)
2009-2010 (6 months)	19,962.05	13,200.65	278.73	6,482.67	2,559.62	1,251.97	978.73	358.92	9.14	349.78
2010-2011	51,039.01	32,415.73	593.09	18,030.18	5,948.98	2,328.84	2,333.47	1,286.67	_	1,286.67
2011-2012	53,591.27	34,428.97	646.83	18,515.47	4,399.68	2,688.04	1,906.95	(195.31)	_	(195.31)

CERTIFICATE OF COMPLIANCE FROM AUDITORS AS STIPULATED UNDER CLAUSE 49 OF THE LISTING AGREEMENT

To the Members of Maral Overseas Limited

We have examined the compliance of conditions of Corporate Governance by Maral Overseas Limited, for the year ended on 31st March, 2012, as stipulated in clause 49 of the Listing Agreement of the said Company with Stock Exchanges.

The compliance of conditions of Corporate Governance is the responsibility of the Management. Our examination was carried out in accordance with the Guidance Note on Certification of Corporate Governance (as stipulated in Clause 49 of the listing Agreement), issued by the Institute of Chartered Accountants of India and was limited to review of procedures and implementation thereof, adopted by the Company for ensuring the compliance of the conditions of the Corporate Governance. It is neither an audit nor an expression of opinion on the financial statements of the Company.

In our opinion and to the best of our information and according to the explanations given to us, we certify that the Company has complied with the conditions of Corporate Governance as stipulated in the above mentioned Listing Agreement.

We state that such compliance is neither as assurance as to the future viability of the Company nor the efficiency or effectiveness with which the management has conducted the affairs of the Company.

For Doogar & Associates Chartered Accountants Firm Registration No. 000561N For Ashim & Associates Chartered Accountants Firm Registration No. 006064N

Mukesh Goyal Partner Membership No. 081810

Place : Noida (U.P.) Dated : 3rd May, 2012 **Ashim Agarwal** Partner Membership No. 084968

CERTIFICATION BY CHIEF EXECUTIVE OFFICER AND CHIEF FINANCIAL OFFICER OF THE COMPANY.

We, Shekhar Agarwal, Managing Director & Chief Executive Officer and P. S. Puri, Chief Financial Officer, of Maral Overseas Limited, hereby certify to the Board that:

- (a) We have reviewed financial statements and the cash flow statement for the year and that to the best of our knowledge and belief:
 - (i) These statements do not contain any materially untrue statement or omit any material fact or contain statements that might be misleading:
 - (ii) These statements together present a true and fair view of the Company's affairs and are in compliance with existing accounting standards, applicable laws and regulations.
- (b) There are, to the best of our knowledge and belief, no transactions entered into by Maral Overseas Limited during the year which are fraudulent, illegal or violative of the Company's Code of Conduct.
- (c) We are responsible for establishing and maintaining internal controls for financial reporting in Maral Overseas Limited and we have evaluated the effectiveness of the internal control systems of the Company pertaining to financial reporting. We have disclosed to the auditors and the Audit Committee, deficiencies in the design or operation of such internal controls, if any, of which we are aware and the steps we have taken or propose to take to rectify these deficiencies.
- (d) We have indicated to the auditors and the Audit Committee:
 - Significant changes in internal control over financial reporting during the year;
 - (ii) Significant changes in accounting policies during the year and the same have been disclosed in the notes to the financial statements;
 - (iii) Instances of significant fraud of which we have become aware and the involvement therein, if any, of the management or an employee having a significant role in the Company's internal control system.
- (e) We affirm that we have not denied any personnel access to the Audit Committee of the Company (in respect of matters involving alleged misconduct)
- (f) We further declare that all Board members and designated senior management have affirmed compliance with the Code of Conduct for the current year.

Shekhar Agarwal Managing Director & Chief Executive Officer DIN: 00066113 P. S. Puri Chief Financial Officer

Place: Noida (U.P.) Dated: 3rd May, 2012



Regd. Office: Maral Sarovar, V. & P.O. Khalbujurg, Tehsil Kasrawad Distt. Khargone, - 451 660, Madhya Pradesh

NOTICE

NOTICE is hereby given that the Twenty Third Annual General Meeting of the Members of the Company will be held on Friday, the 21st December, 2012 at the Registered Office of the Company at Maral Sarovar, V. & P. O. Khalbujurg, Tehsil Kasrawad, Distt. Khargone, Madhya Pradesh – 451 660 at 11.30 A.M. to transact the following businesses:

ORDINARY BUSINESS

- To receive, consider and adopt the Audited Balance Sheet as at 31st March, 2012 and Statement of Profit & Loss for the year ended on that date alongwith the Reports of Directors and Auditors thereon.
- To declare the Dividend on 8% Cumulative Redeemable Preference Shares.
- 3. To appoint a Director in place of Shri D. N. Davar who retires by rotation and being eligible, offers himself for reappointment.
- To appoint a Director in place of Dr. Kamal Gupta who retires by rotation and being eligible, offers himself for reappointment.
- 5. To appoint Auditors and to fix their remuneration.

SPECIAL BUSINESS

- To consider and if thought fit, to pass, with or without modifications, the following resolution as an ORDINARY RESOLUTION:-
 - "RESOLVED THAT the consent of the members of the Company be and is hereby accorded in terms of Section 293(1)(a) and other applicable provisions, if any, of the Companies Act, 1956, to the Board of Directors of the Company for creation of such mortgages and charges in addition to the existing mortgages and charges and hypothecations created by the Company as the Board may direct on the assets of the Company both present and future and the whole of the undertaking of the Company and/or conferring power to enter upon and take possession of the assets of the Company in certain events to or in favour of:-

Central Bank of India for its financial assistance of ₹ 2408 Lacs together with interest thereon at the respective agreed rates, compound interest, additional interest, liquidated damages, commitment charges, premia on pre-payment or on redemption, costs, charges, expenses and other monies payable by the Company to Central Bank under the Loan Agreements entered into by the Company in respect of the said borrowings.

RESOLVED FURTHER that the Board of Directors of the Company be and is hereby authorised to finalise with Central Bank the documents for creating the aforesaid mortgage(s) and/or charges and to do all such acts and things as may be necessary for giving effect to the above resolution."

To consider and if thought fit, to pass, with or without modifications, the following resolution as an ORDINARY RESOLUTION:-

"RESOLVED THAT the consent of the members of the Company be and is hereby accorded to the Board of Directors of the Company in terms of Section 293(1)(a) and other applicable provisions, if any, of the Companies Act, 1956, to the creation of Second Charge subject to the First Charge of the Term Lenders on all the immovable and movable properties of the Company, wheresoever situated, present and future, and the whole of the undertaking of the Company and/or conferring power to enter upon and take possession of the assets of the Company in certain events to or in favour of the consortium Banks viz. Bank of Baroda, State Bank of India, State Bank of Patiala, State Bank of Hyderabad, State Bank of Bikaner & Jaipur, Canara Bank and ExportImport Bank of India for granting to the Company Working Capital Facilities to the extent of ₹131.15 Crores or to any enhancements in the limits in future from time to time. "

By order of the Board For Maral Overseas Limited Vikas Prakash Company Secretary

NOTES

Place: Noida (U.P.)

Date: 29th October, 2012

 A MEMBER ENTITLED TO ATTEND AND VOTE AT THE MEETING IS ENTITLED TO APPOINT A PROXY TO ATTEND AND VOTE INSTEAD OF HIMSELF/HERSELF AND THE PROXY NEED NOT BE A MEMBER

OF THE COMPANY. PROXIES IN ORDER TO BE EFFECTIVE, MUST BE RECEIVED BY THE COMPANY NOT LESS THAN FORTY EIGHT HOURS BEFORE THE MEETING.

- The Register of Members and Share Transfer Books of the Company will remain closed from Friday, the 14th December, 2012 to Friday, the 21st December, 2012 (both days inclusive).
- 3. Members are requested to:
 - (i) Quote their folio number in all correspondence with the Company.
 - (ii) Notify immediately to the Company all changes with respect to their bank details, mandate, nomination, Power of Attorney and Change of Address. Members holding shares in electronic form should send their requests regarding the same to their respective Depository Participants.
- Members who are holding Company's shares in electronic form are required to bring details of their Depository Account such as Client ID and DP ID Numbers for identification.
- 5. Members seeking any information/clarification with regard to accounts and audit are requested to write to the Company in advance and their queries should reach the Registered Office of the Company at least seven days prior to the date of meeting, so as to enable the Management to keep the information/clarification ready.
- Members may please note that the unclaimed dividends for the financial years 1995-96 to 2001-02 have already been transferred to the Investor Education and Protection Fund. Further, no claims for dividends can be made for these years.
- 7. Members holding shares in physical form are requested to furnish their email ID through e-mail at maral.investor@lnjbhilwara.com and/ or send letter to us quoting their Folio No. and e-mail ID to enable us to serve any document, notice, communication, annual reports etc. through e-mail. Members holding shares in demat form may get their email ID updated with their respective Depository Participants. We request the members to continue to support the Green Initiative introduced by MCA and make it a success.
- 8. The Annual Report of the Company will also be available on the website of the Company, **www.maraloverseas.com** Documents in physical form shall be sent to members upon request.
- Members holding shares in physical form are requested to dematerialize their holdings in their own interest.
- In case of transfer of Shares, transferee is requested to furnish a copy of the PAN card to the RTA for registration of transfer of shares in physical form.

By order of the Board
For Maral Overseas Limited
Place: Noida (U.P.)
Vikas Prakash
Date: 29th October, 2012
Company Secretary
EXPLANATORY STATEMENT PURSUANT TO SECTION 173(2) OF THE
COMPANIES ACT, 1956.
ITEM NO. 6

The Company had approached Central Bank of India (Central Bank) for financial assistance in the form of Rupee Term Loan of ₹ 2408 lacs for financing essential capital expenditure (capex) towards replacement /balancing/modernization of old machinery in Sarovar Unit as approved by CDR Cell. The referred financial assistance(s) from the lenders is/are to be secured by mortgage/charge of the assets of the Company, both present and future.

Section 293(1)(a) of the Companies Act, 1956, provides inter-alia that the Board of Directors of the Company shall not, without the consent of members of the Company in general meeting sell, lease or otherwise dispose off the whole of the undertaking of the Company or where the Company owns more than one undertaking of the whole or substantially the whole, of any such undertaking. Since the mortgaging by the Company of its immovable and moveable properties as aforesaid in favour of Central Bank may be regarded as disposal of Company's properties/undertaking, it

is necessary for the Company's members to pass a resolution under Section 293(1)(a) of the Companies Act, 1956.

Copies of sanction letters received from the lenders and copies of relevant documents/correspondence are open for inspection at the Registered Office of the Company during the office hours on any working day prior to the date of meeting.

Your Directors recommend the resolution for approval.

None of the Directors is concerned or interested in the resolution.

ITEM NO. 7

The Company is availing working capital facilities from the consortium of banks viz. Bank of Baroda, State Bank of India, State Bank of Patiala, State Bank of Hyderabad, State Bank of Bikaner & Jaipur, Canara Bank and Export-Import Bank of India to the extent of ₹ 131.15 crore (Rupees One Hundred Thirty One Crore and Fifteen lacs). The terms and conditions of availment of the working capital limits and loan facilities from Banks stipulate a second charge on all the fixed assets of the Company in favour

of the Banks. Accordingly the Company wishes to create a second charge in their favour.

Section 293(1)(a) of the Companies Act, 1956, provides inter-alia that the Board of Directors of the Company shall not, without the consent of members of the Company in general meeting sell, lease or otherwise dispose off the whole of the undertaking of the Company or where the Company owns more than one undertaking of the whole or substantially the whole, of any such undertaking. Since the creation of second charge by the Company on its fixed assets may be regarded as disposal of Company's properties/undertaking, it is necessary for the Company's members to pass a resolution under Section 293(1)(a) of the Companies Act, 1956.

Copies of sanction letters received from these Banks and copies of relevant documents/correspondence are open for inspection at the Registered Office of the Company during the office hours on any working day prior to the date of meeting.

Your Directors recommend the resolution for approval.

None of the Directors is concerned or interested in the resolution.

ANNEXURE TO NOTICE DETAILS OF THE DIRECTORS SEEKING RE-APPOINTMENT IN FORTHCOMING ANNUAL GENERAL MEETING

(In pursuance of Clause 49 of the Listing Agreements)

Name of Director	Shri D. N. Davar	Dr. Kamal Gupta		
Category	Independent - Non Executive	Independent - Non Executive		
Interse relationship	N.A.	N. A		
Date of Birth	8th August, 1934	12th February, 1946		
Date of Appointment	27th July, 2004	13th July, 1991		
Qualification	B.Com(Hons), M.A-Economics, CAIIB, Fellow of the Economic			
	Development, Institute of the World Bank.			
Expertise in specific	Consultant in the areas of finance, accounting and corporate laws.	Consultant in the area of Finance, Accounting and		
functional areas	Part time consultant to World Bank, UNIDO and Kreditanstalt fur	Corporate Laws, Former Technical Director of The		
	Weideraufbua (KFW) and former executive chairman of IFCI. Institute of Chartered Accountants of Ir			
List of Other Public	1. Adayar Gate Hotel Ltd.	1. AD Hydro Power Ltd.		
Companies in which	2. Ansal Properties & Infrastructure Ltd.	2. Bhilwara Energy Ltd.		
Directorships held	3. Cimmco Ltd.	3. HEG Ltd.		
	4. HEG Ltd.	4. Malana Power Company Ltd.		
	5. Hero Fincorp Ltd.	5. PNB Gilts Ltd.		
	6. Indo-Continental Hotels & Resorts Ltd.	6. RSWM Ltd.		
	7. Landmark Property Development Co. Ltd.			
	8. OCL India Ltd.			
	9. Parsvnath Hotels Ltd.			
	10. Parsvnath SEZ Ltd.			
	11. RSWM Ltd.			
	12. Sandhar Technologies Ltd.			
	13. Titagarh Wagons Ltd.			
Chairman/Member of the	Audit Committee - Member	Audit Committee - Chairman		
Committee of the Board of	2. Shareholders'/Investors' Grievance	2. Shareholders'/Investors' Grievance Committee		
Directors of the Company	Committee - Member	– Chairman		
Chairman/Member of the Co	mmittees of Directors of other Companies			
a Audit Committee	Ansal Properties & Infrastructure Ltd. – Chairman	1. AD Hydro Power Ltd. – Member		
	2. Cimmco Ltd Member	2. HEG Ltd. – Member		
	3. HEG Ltd Chairman	3. Malana Power Company Ltd Member		
	4. Hero Fincorp Ltd Chairman	4. PNB Gilts Ltd. – Chairman		
	5. OCL India Ltd. – Chairman	5. RSWM Ltd. – Chairman		
	6. RSWM Ltd. – Member			
	7. Titagarh Wagons Ltd. – Chairman			
b Shareholders'/	1. RSWM Ltd Member	1. RSWM Ltd. – Chairman		
Investors' Grievance		2. HEG Ltd Member		
Committee				
No. of Equity Shares held in	1000	1000		
the Company	1000	1000		



PROXY FORM

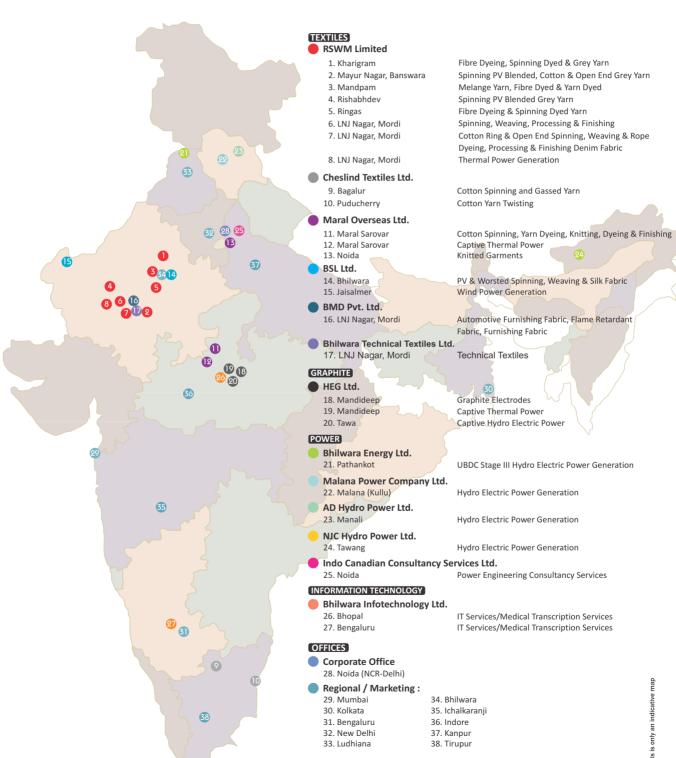
MARAL OVERSEAS LIMITED

Regd. Office : Maral Sarovar, V. & P.O. Khalbujurg, Tehsil Kasrawad, Distt. Khargone, - 451 660, Madhya Pradesh

DP Id*		Folio No.			
Client Id*		No. of Share(s) held			
I/We					
of					
being a member/members of Maral Overseas Ltd., hereby					
of failing him					
of or failing him					
of	ır Proxy in my/ou	r absence to attend and vote for me/us on my/our behalf at the			
As WITNESS my/our hand/hands this	day of				
Signed by the said		ļ			
Address	Affix 15 Paise Revenue Stamp				
Note: The Proxy must be deposited at the Registered Offic Distt. Khargone - 451 660, Madhya Pradesh, not less					
* Applicable for investors holding Shares in electronic for	orm.				
ATTENDANCE SLIP MARAL OVERSEAS LIMITED Regd. Office: Maral Sarovar, V. & P.O. Khalbujurg, Tehsil Kasrawad, Distt. Khargone, - 451 660, Madhya Pradesh					
Please complete this attendance slip and hand it over at the e	entrance of the m	eeting hall.			
DP Id*		Folio No.			
Client Id*		No. of Share(s) held			
Name and address of the Shareholders :					
I hereby record my presence at the 23rd Annual General M 11:30 A.M. at the Registered Office of the Company at Mara Madhya Pradesh.					
* Applicable for investors holding Shares in electronic form. ** Strike out whichever is not applicable.		Signature of the Shareholder/Proxy/Representative**			



Nationwide Network





Registered Office:

Maral Sarovar, V. & P.O. Khalbujurg, Tehsil Kasrawad, Distt. Khargone - 451 660, Madhya Pradesh Website: www.maraloverseas.com/www.lnjbhilwara.com

